

# 

THE STREET STREET

AND LOOK

1



110

# **Midwest Recreation Products** (866) 830-9196 funandrecreation.com

WHAT'S NEW PAGES 5-12

CLASSIX 13-24

MOLECULE 25-32

TRIAX 33-40

**FUSION** 41-48

**FUSION EC** 49-56

**GO PLAY** 57-70

LET'S PLAY 71-74

FREESTANDING 75-92

COMPONENTS 93-132

FITNESS 133-140

**SITE FURNITURE** 141-148

**COLORS, WARRANTY** 149-154



# \*11 PROUDLY MADE IN USA

# UNIQUE, DISTINCTIVE PLAYGROUNDS

Plastisol Coating & Powder Coat Finishes

Long lasting benefits of our exclusive Powder and Plastisol Systems include:

- A wide variety of colors.
- Corrosion prevention.
- Resistance to bacterial and fungal growth.
- Supreme protection against environmental elements (including UV).
- Compliance with worldwide regulations.
- Many years of dynamic use with minimal maintenance required.

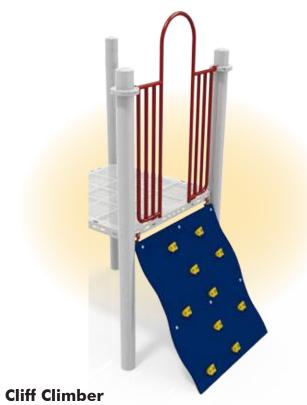
# Experience Play on New Levels

We believe it's our duty to challenge play experience every day, and we are proud to be the front-runners on motionbased equipment. Everyone at Xccent Play remembers what it was like to be a kid and strives to create new play experiences for the new generations. We have invested our resources into producing high-quality products with the best technology and most efficient processes, thereby ensuring your equipment is affordable. Our field representatives are thoughtfully chosen; ensuring your local representative is there to understand your needs and respond accordingly. You are our customer and we invite you to experience play on a whole new level!

# Let's Do Something Different!

Inspired by your imagination and vision, Xccent can bring concepts into reality. We can turn simple playgrounds into enchanting destination attractions. Starting with an original vision to the finishing touches, our team of designers will outline a clear plan of action to turn your dreams and ideas into fun-filled reality. Our custom play areas will inspire kid's imaginations and invite them into the adventure!

# WHAT'S NEW...



- Now offering both vertical and inclined options to scale up or down
- Available deck heights from 24" to 72"



# **Inclined Ladder Climber**

- New ladder design eliminates extra concrete footings
- Available deck heights from 32" to 72"



# Wrap Around Climber

- Another new climber which eliminates extra concrete footings
- Maximum deck height: 48"



# **Warp Climber**

- Exciting way to travel from one deck to the next
- Connects decks with a 48" height difference
- Maximum deck height: 60″ (5-12 ages only)



# Vertical Wave Bridge

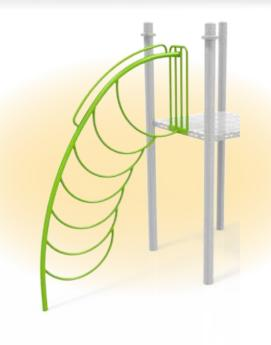
- Challenging deck to deck event offering kids a chance to cross on a wavy shaped vertical bridge
- Connects decks of equal height
- Available deck heights from 0" to 48"

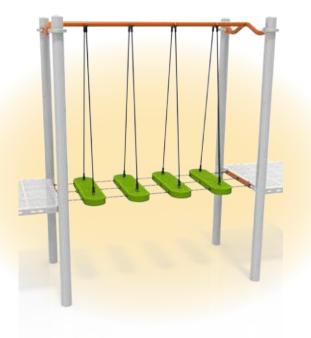


# Straight Footbridge

- Follow the footsteps from one deck to the next
- Also available with an arched walkway ٠
- Connects decks of equal height ٠
- Maximum deck height: 48"







# **Straight Trestle Bridge**


- Take the adventurous route across the Trestle Bridge •
- Also available as an Inclined Trestle Bridge
- Connects decks of equal height or with a 24" height difference •
- Maximum deck height: 48"

# **Concave Climber**

- New wide option to climb with your friends
- Available deck heights from 44" to 52"



- Try taking the Wing Walker steps up the next level on this fun, new climber
- Connects decks with a 24" height difference
- Maximum deck height: 48"





# Midwest Recreation Products (866) 830-9196 funandrecreation.com

# **Cascade Climber**

- Friends can climber the Cascade on either side and meet at the top
- Available deck heights from 64" to 72"



# **Convex Climber**

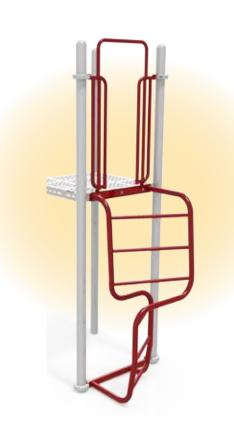
- New extra double wide option to climb with even more friends
- Available deck heights from 44" to 52"

WHAT'S NEW




# **Revolution Climber**

- Climb your way to the top. Maybe take the other side back to the ground
- Can be used independently or in series with other **Revolution Climbers**
- Maximum Height: 72"



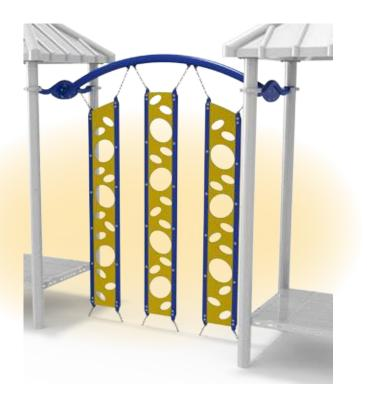
# **Warrior Walls**

- Work your way across the moving Warrior Walls
- Available deck heights from 0" to 18"



# Switchback Climber

- Kids will be rotating in all directions on this crazy climber
- Another new climber which eliminates extra concrete footings •
- Available deck heights from 48" to 72"





# **Steady Hand Challenge**

- Race your friends with this challenging ground level event
- Try to slide the hand ring across the pipe without touching the sides
- Have fun creating new and different games
- Ground level only





# **Creatable**

• This below deck table provides a great space to visit or create something new with your friends

- Ground level only
- Minimum deck height: 60"



# **Step Around Climber**


- Take the scenic route up to the next deck •
- Connects to adjacent decks with a 24" ٠ height difference
- Maximum deck height: 48" (5-12 ages)

WHAT'S NEW



# Single Rail Wave Bar with Rings

- Matches the contours of the new Vertical Wave Bridge and our X-Wave 2
- Also available with Trapeze Rings







# Kaleidoscope Overhead Climber

- A new design for overhead challenges
- Available to link our different play systems together


# **Spin Topper**

- We put a new spin into our Post Toppers
- Available in different shapes, Spin Toppers will rotate in the breeze

# **Circular Overhead Ladder**

- So many routes and options to attempt
- Challenge your friends to follow you





# Twist

٠

# Midwest Recreation Products (866) 830-9196 funandrecreation.com

# **Cottage Roof**

- Give your play structure a new look with this playful roof
- Available above elevated decks or ground level playhouses



- Twist and rotate back and forth on this new ground level event
  - Kids will be exercising their core and improving their balance

WHAT'S NEW

# CLASSIX

Traditional post and deck systems have been a staple in the playground industry for years. Thanks to a hybrid design and Xccent's exclusive X-Connect clamp, **our Classix system offers all the time-tested benefits of post and deck** with the added **ease of installation**. Don't forget to check out all of the cool play events available on a Classix playground!

# Features

- 5" O.D. post design
- Direct connect fewer clamps
- Maximum customization
- Unique, always evolving play events
- Elevated and ground level accessible options
- 48" decks = more play



JELCOM.





# Midwest Recreation Products (866) 830-9196 funandrecreation.com





# 5-12 Ages 48" (1.22m) **Fall Height ASTM Fall Zone** 31'4" x 27'8" (9.55m x 8.43m) 30-35 children Capacity JU I

# **C-5003**

1

**C-4821** 

M

Ages	5-12
Fall Height	84″ (2.13m)
ASTM Fall Zone	32′9″ x 35′6″ (9.98m x 10.81m)
Capacity	55-60 children

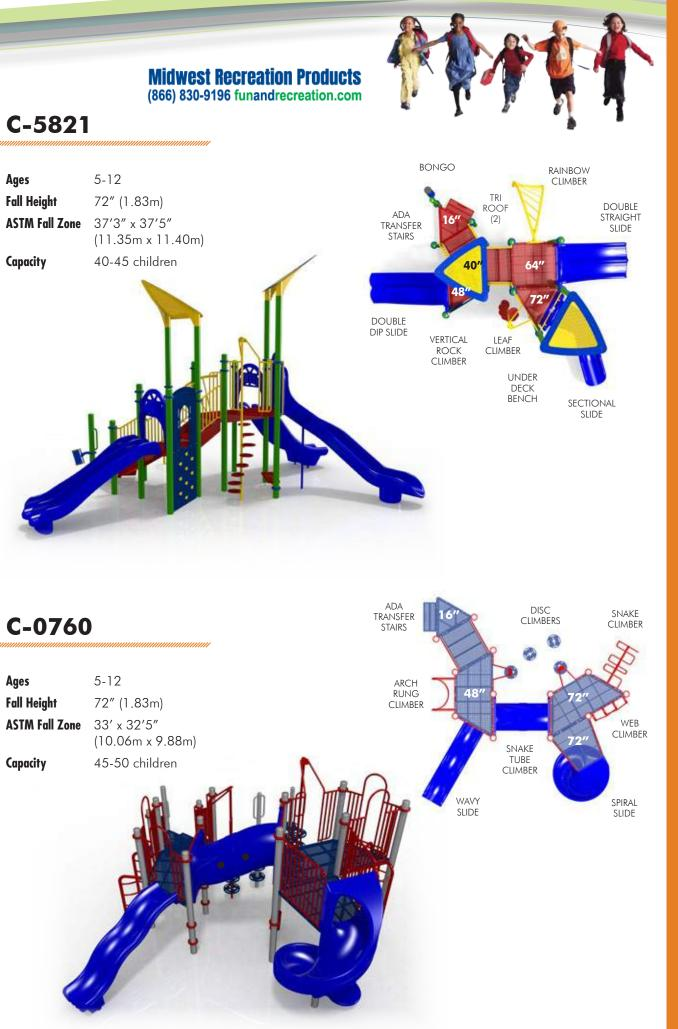
15

ZAS



**CLASSIX** systems

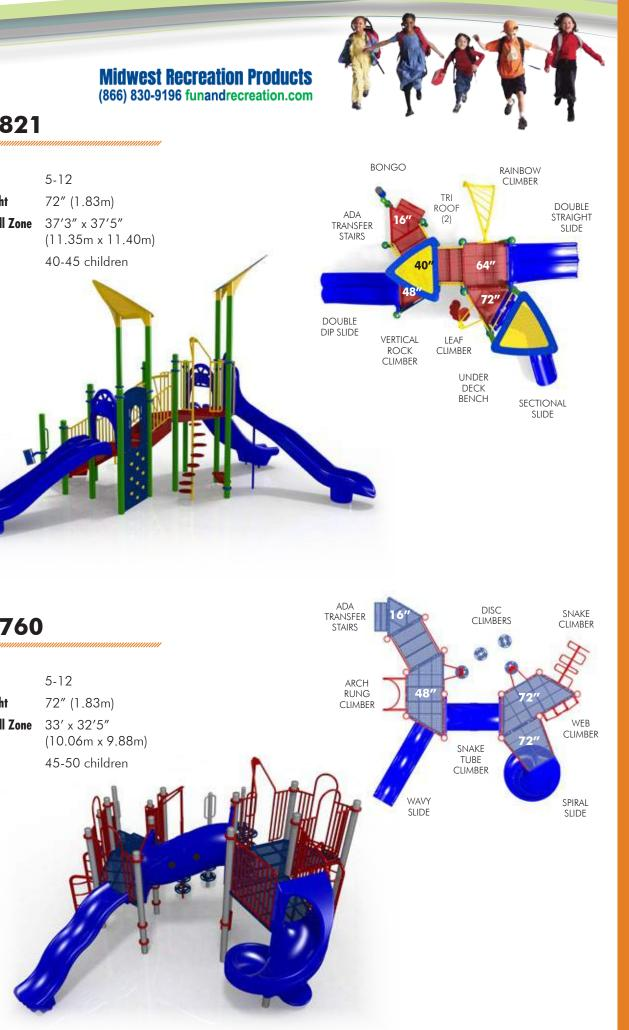




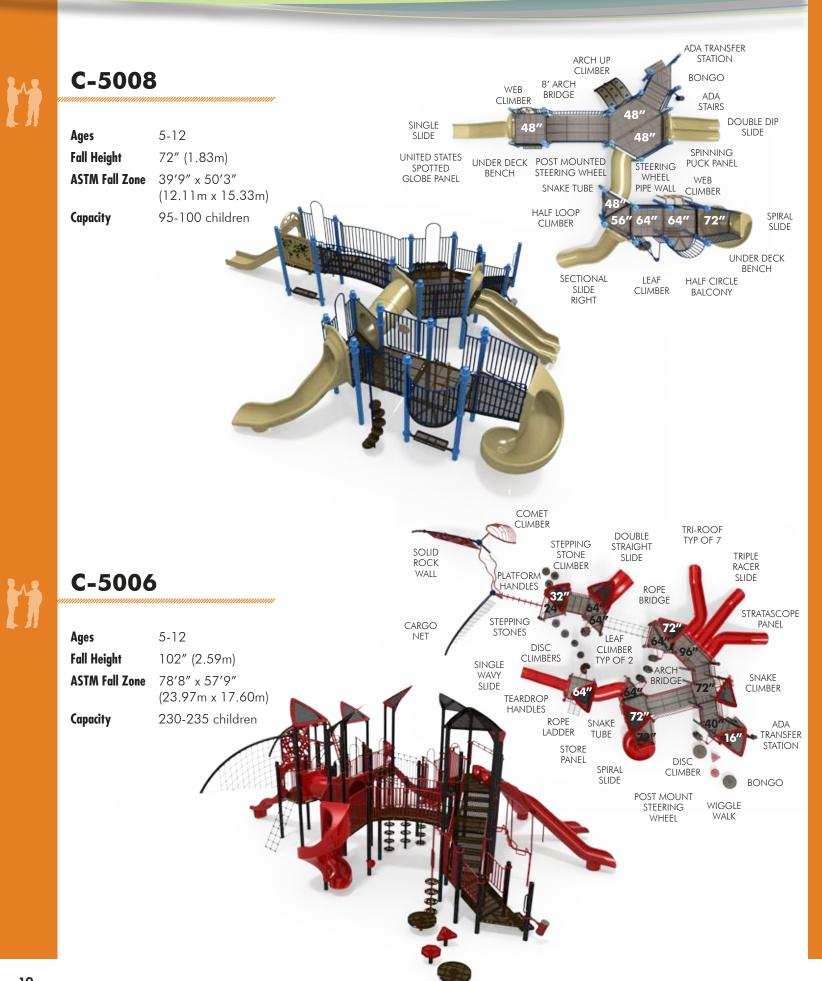
M

M

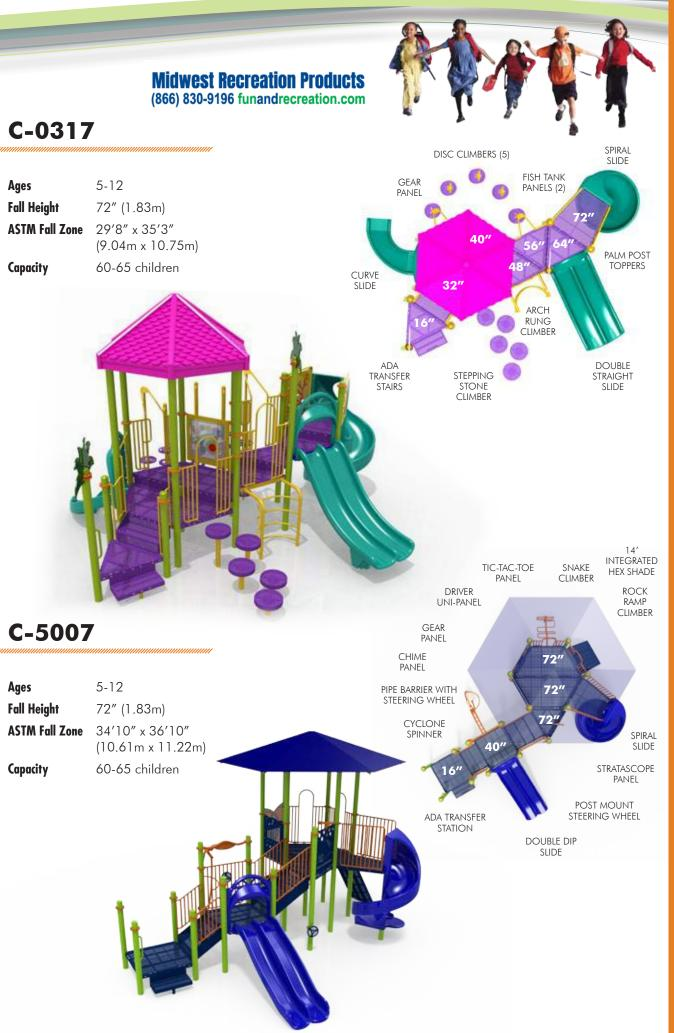
Ages	5-12
Fall Height	72″ (1.83m)
ASTM Fall Zone	33′ x 32′5″ (10.06m x 9.88m)
Capacity	45-50 children



**CLASSIX** systems




# 5-12 72" (1.83m) (9.04m x 10.75m) 60-65 children



1

Ages	5-12
Fall Height	72″ (1.83m)
ASTM Fall Zone	34′10″ x 36′10″ (10.61m x 11.22m)
Capacity	60-65 children

# systems **CLASSIX**




# Midwest Recreation Products (866) 830-9196 funandrecreation.com

rock Ramp CLIMBER

SHADE

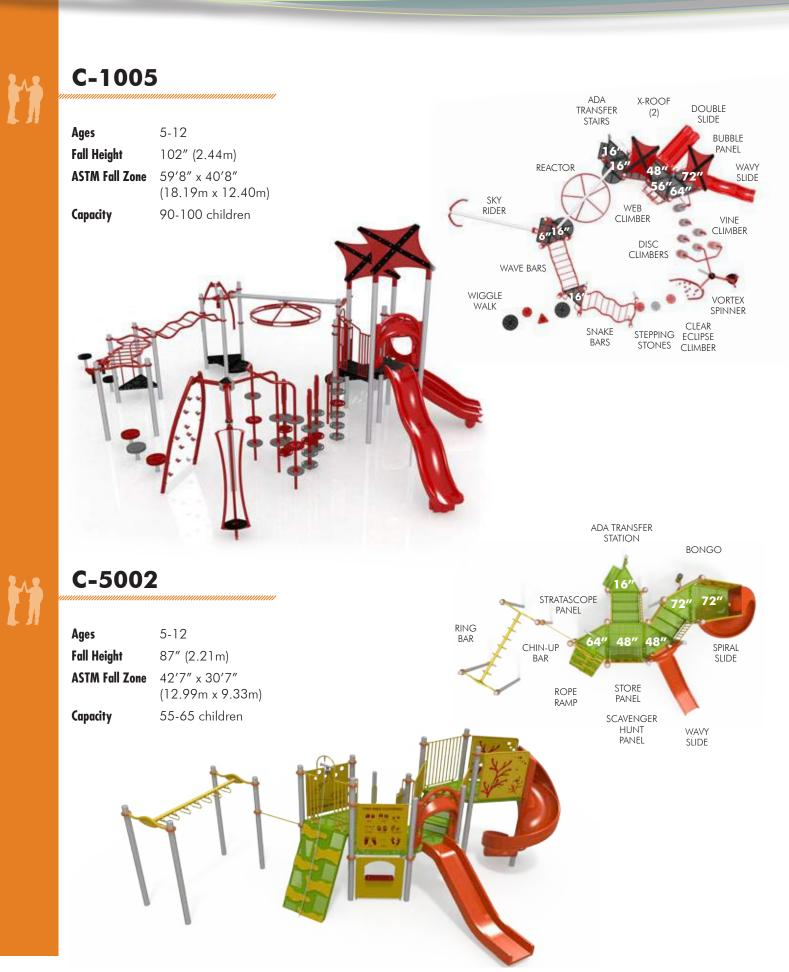
# **C-5004**

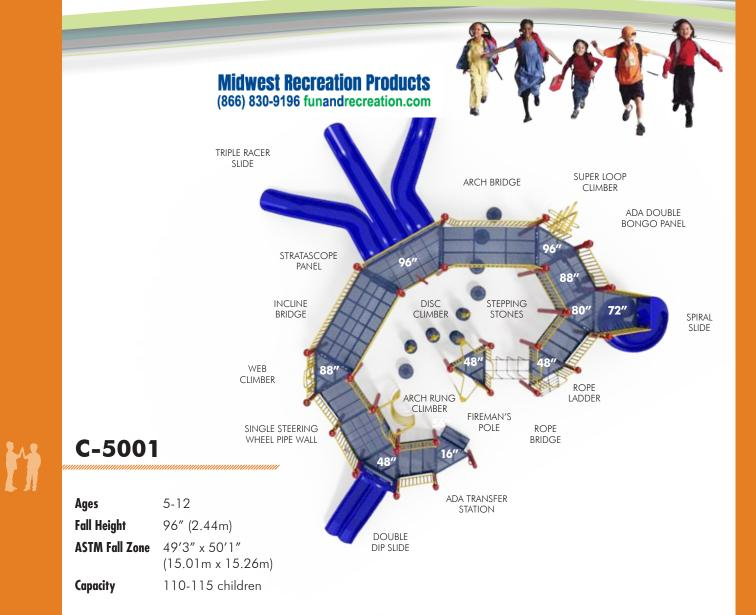
Ages	5-12
Fall Height	64″ (1.63m)
ASTM Fall Zone	30′4″ x 31′6″ (9.25m x 9.61m)
Capacity	50-55 children





**CLASSIX** systems







**CLASSIX** systems

# MOLECULE

# The Molecule system offers a new approach and appearance for its adventurers! Endless play

opportunities are created with each system as kids seamlessly transition from one event to the next utilizing this unique design. With all of the activities promoting upper body strength and coordination, The Molecule makes fitness fun!

# **Features**

- Arched, powder-coated, steel posts
- Ground-level play events
- High capacity designs
- Easy installation
- One-of-a-kind aesthetics compliment both a natural and urban setting



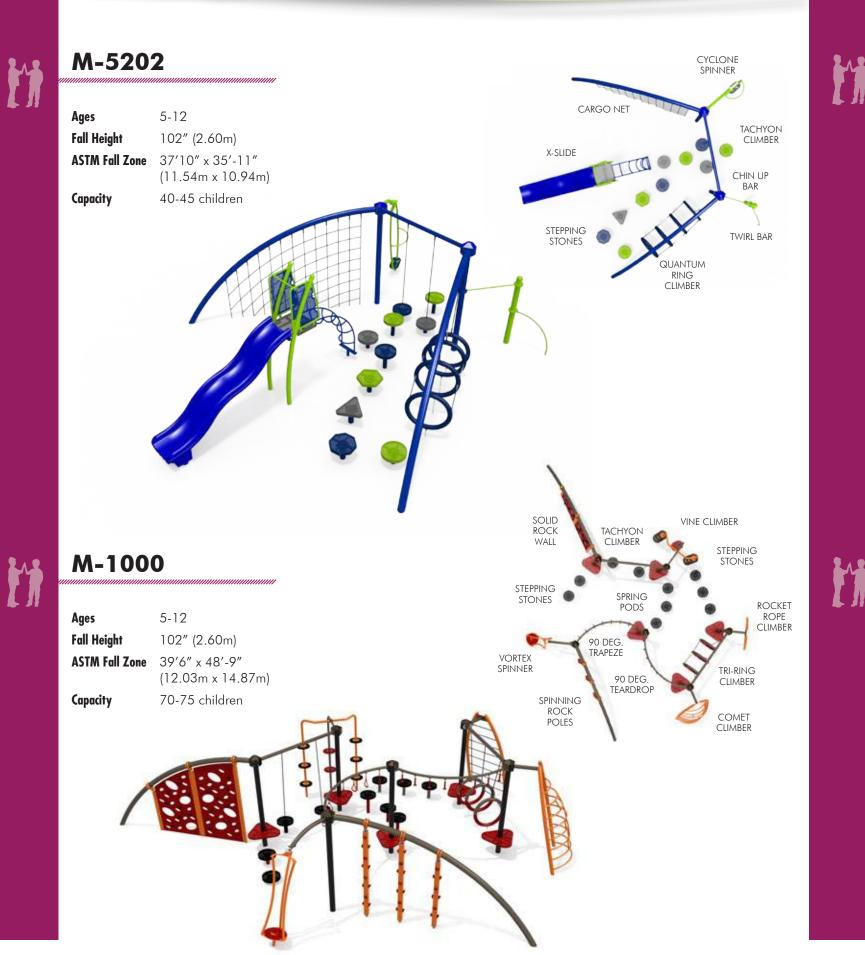








# Midwest Recreation Products (866) 830-9196 funandrecreation.com



# Midwest Recreation Products (866) 830-9196 funandrecreation.com

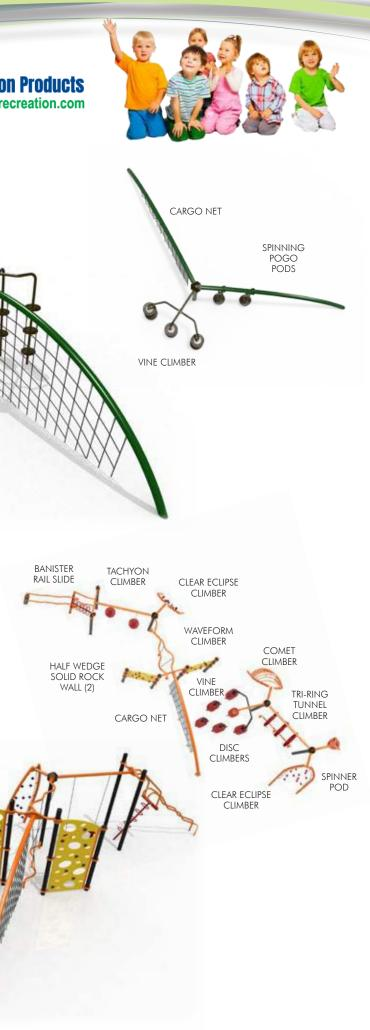
# 5-12 Ages **Fall Height** 102" (2.60m) **ASTM Fall Zone** 37'11" x 24'4" (11.56m x 7.42m) 20-25 children Capacity

# **M-1004**

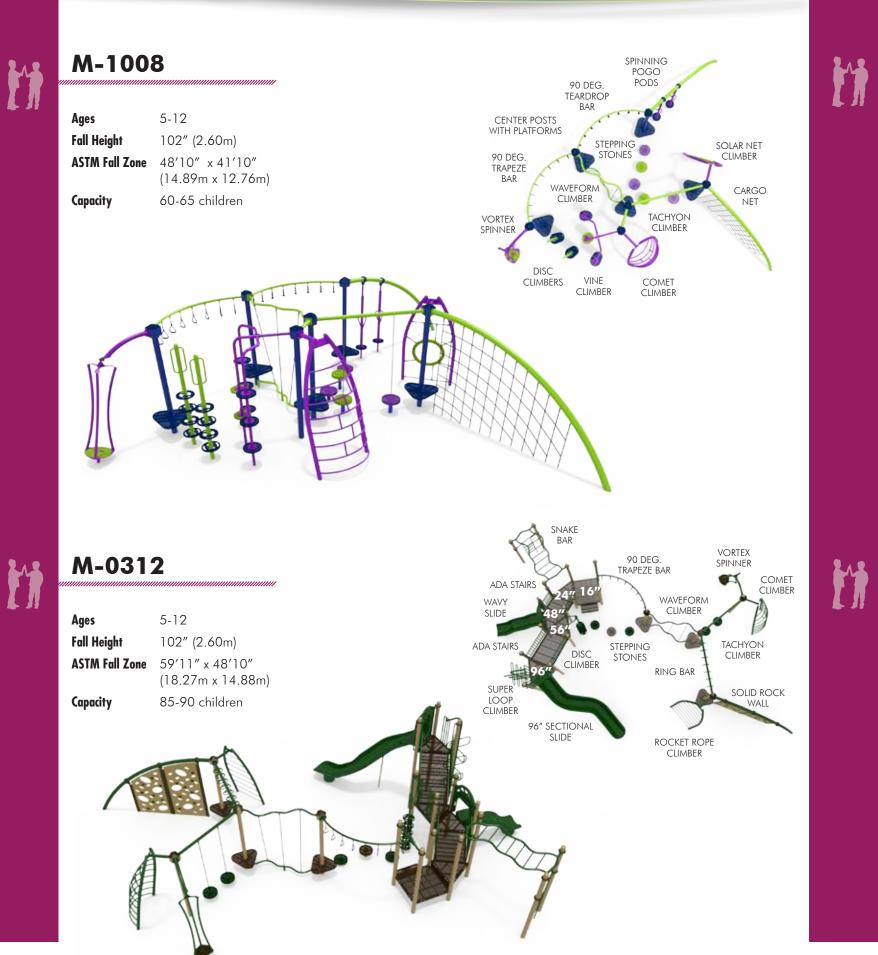
1

**M-1001** 

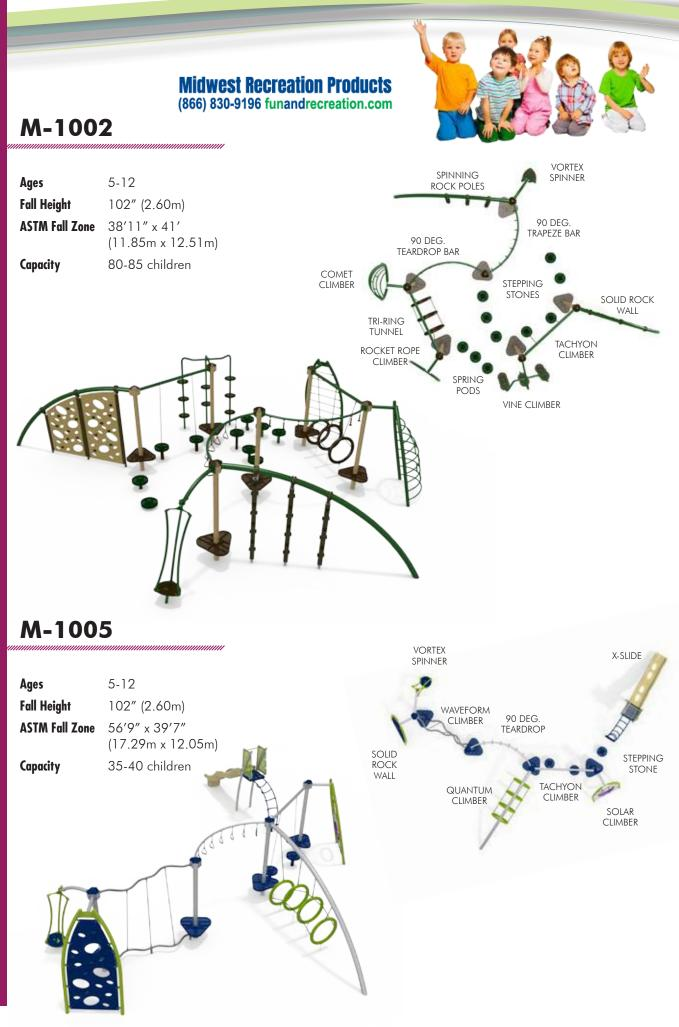
Ages	5-12
Fall Height	102″ (2.60m)
ASTM Fall Zone	e 62'10" x 28'11"
	(19.15m x 8.80m)
Capacity	70-75 children
-	
	0011
-	



systems MOLECULE

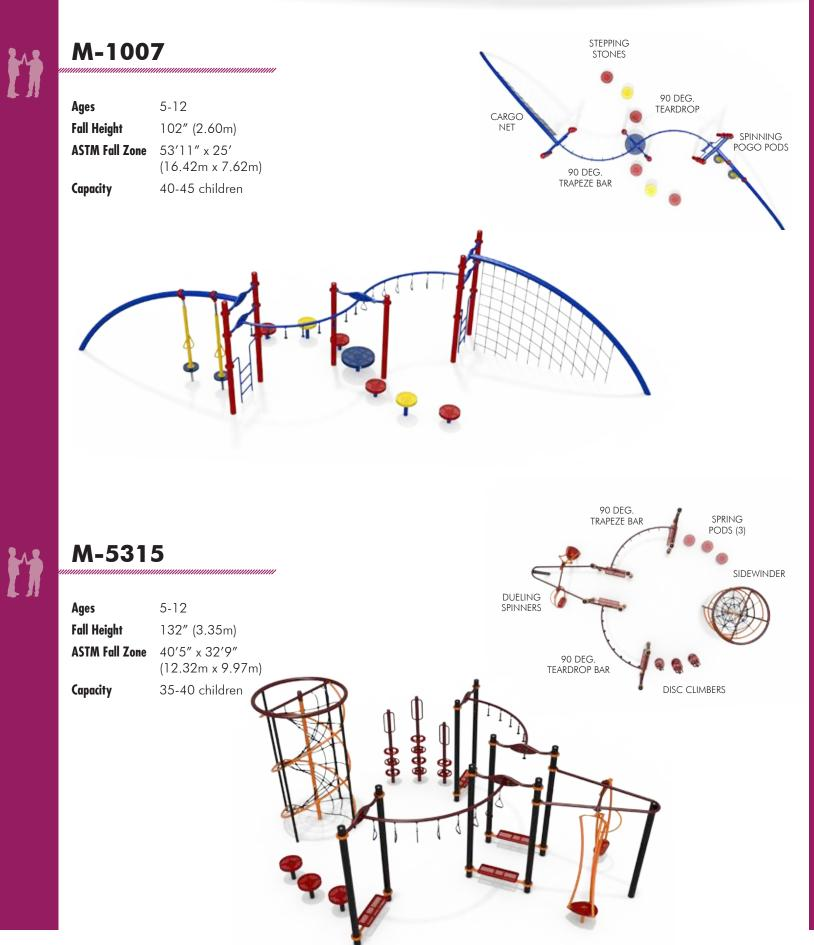


# 5-12 102" (2.60m) (11.85m x 12.51m)

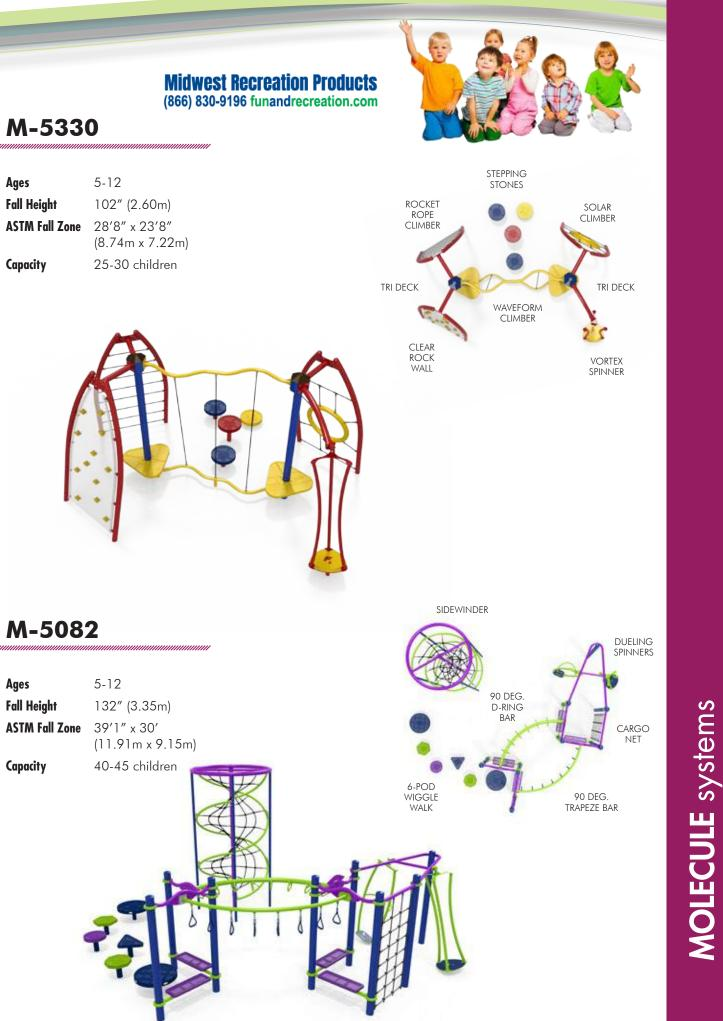


Ages	5-12
Fall Height	102″ (2.60m)
ASTM Fall Zone	56′9″ x 39′7″ (17.29m x 12.05m)
Capacity	35-40 children

# systems MOLECULE



# M 5-12 Ages Fall Height 102" (2.60m) **ASTM Fall Zone** 28'8" x 23'8" (8.74m x 7.22m) 25-30 children Capacity



# M-5082

M

5-12
132″ (3.35m)
39'1" x 30'
(11.91m x 9.15m)
40-45 children
3 01011
'The


# TRIAX


# The Triax System looks awesome... because it is!

The unique flared post design packs a whirlwind of fun and creativity for children of all ages. But don't let it's big appearance fool you, the Triax offers a very efficient use of materials, space, and most importantly price. With design aesthetics which compliment both natural and urban settings, get your imagination ready to have some fun!

# Features

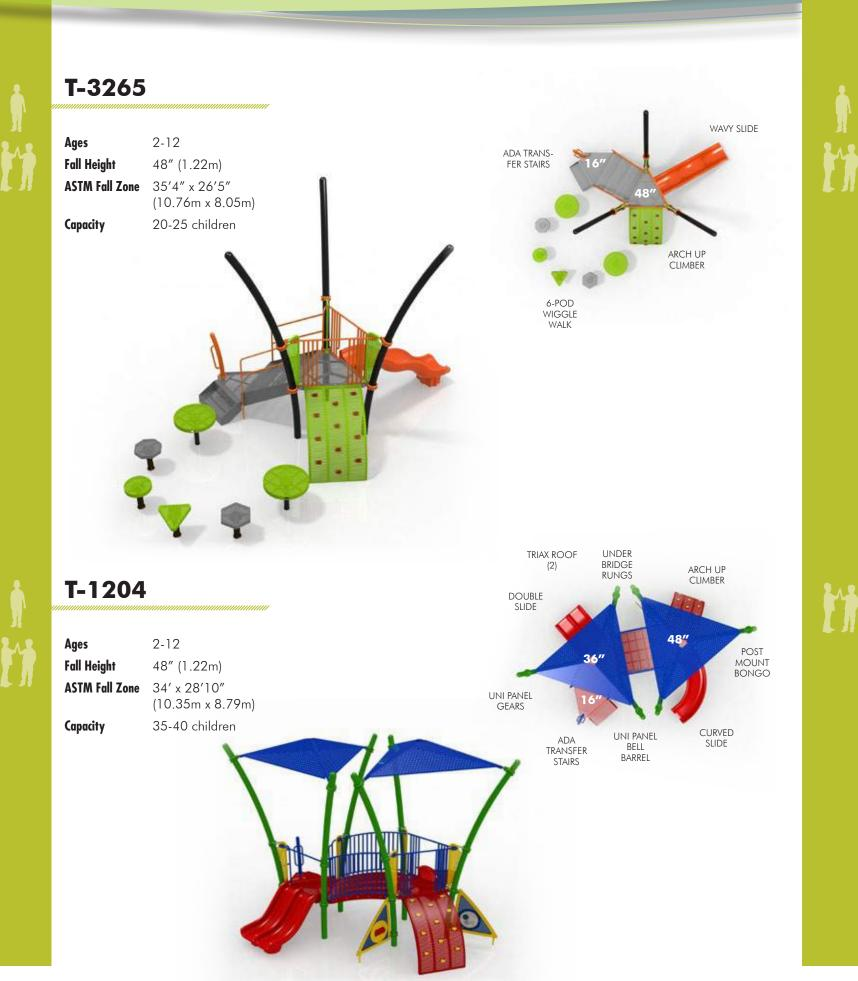
- Triangular, arched post design
- One-of-a-kind steel rooftops
- 5" O.D. flared post construction
- Ground-level and under-deck play events
- Aesthetics which compliment both a natural and urban setting





# Midwest Recreation Products (866) 830-9196 funandrecreation.com



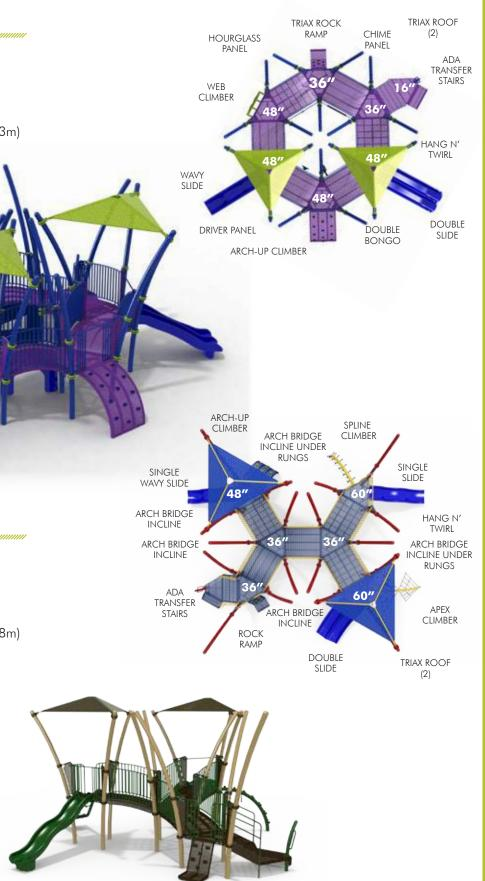


# Ages2-12Fall Height48" (1.22m)ASTM Fall Zone38'7" x 40'5"<br/>(11.76m x 12.33m)Capacity75-80 children

# **T-1005**

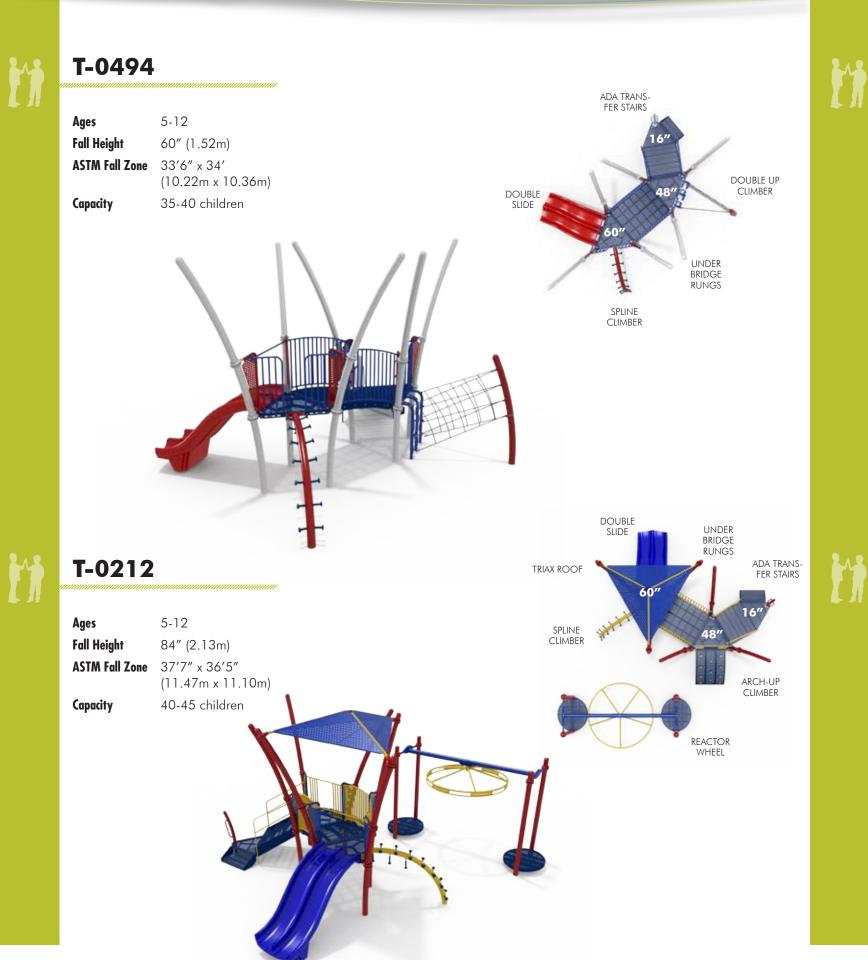
**T-0416** 

Ages Fall Height	5-12 60″ (1.52m)
ASTM Fall Zone	48′6″ x 40′4″ (14.79m x 12.28m)
Capacity	75-80 children



# Midwest Recreation Products (866) 830-9196 funandrecreation.com

**TRIAX** systems



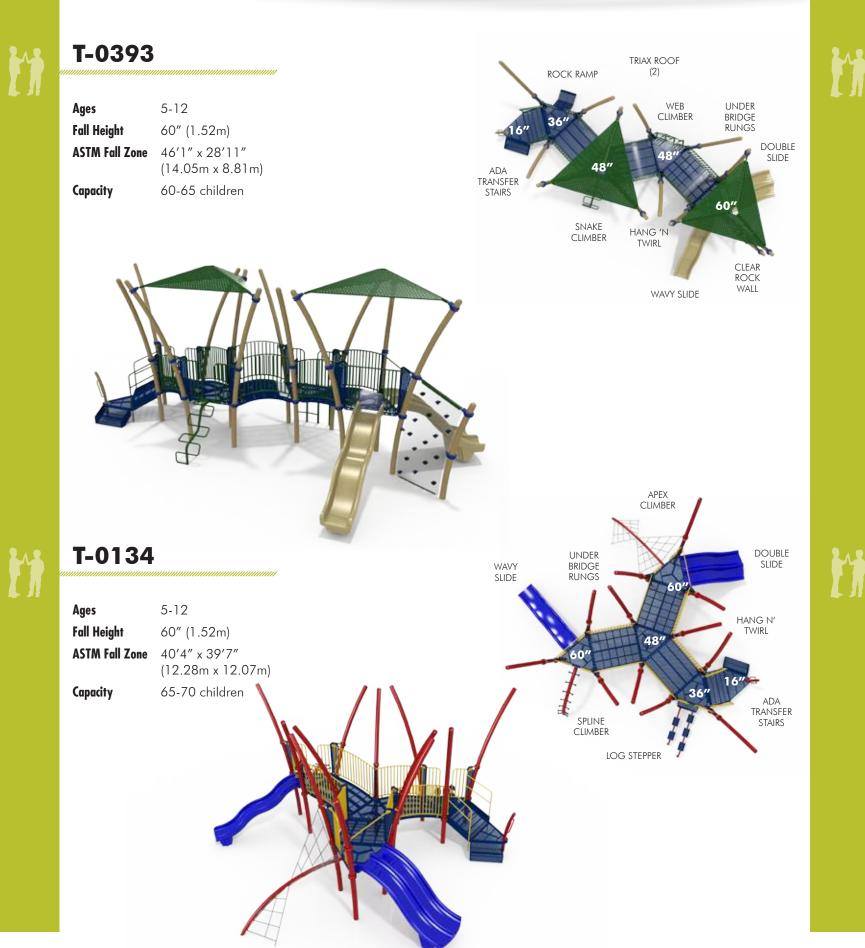
Ages	5-12
Fall Height	60″ (1.52m)
ASTM Fall Zone	37′8″″ x 36′ (11.49m x 10.98m)
Capacity	45-50 children



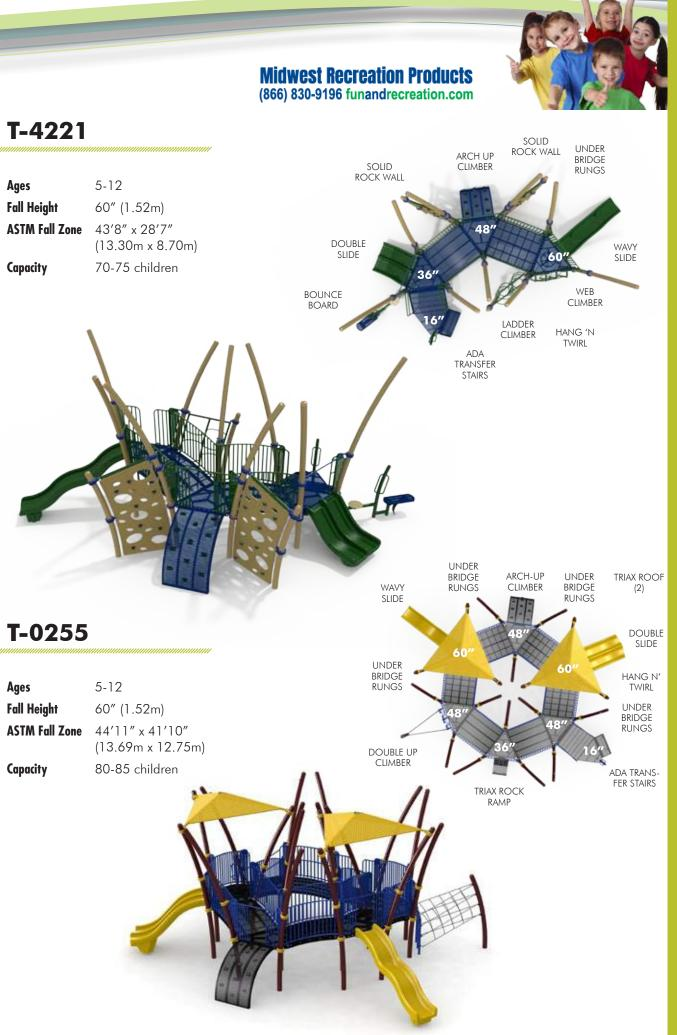
Ages	5-12	
Fall Height	60″ (1.52m)	
ASTM Fall Zone	41′10″ x 39′8″ (12.75m x 12.10m)	
Capacity	60-65 children	



**TRIAX** systems



Ages	5-12
Fall Height	60″ (1.52m)
ASTM Fall Zone	43'8" x 28'7"
	(13.30m x 8.70m)
Capacity	70-75 children



ges	5-12
all Height	60″ (1.52m)
STM Fall Zone	44′11″ x 41′10″ (13.69m x 12.75m)
apacity	80-85 children

**TRIAX** systems

# **FUSION**

# The Fusion System is a combination of design flexibility, active play events, and futuristic style,

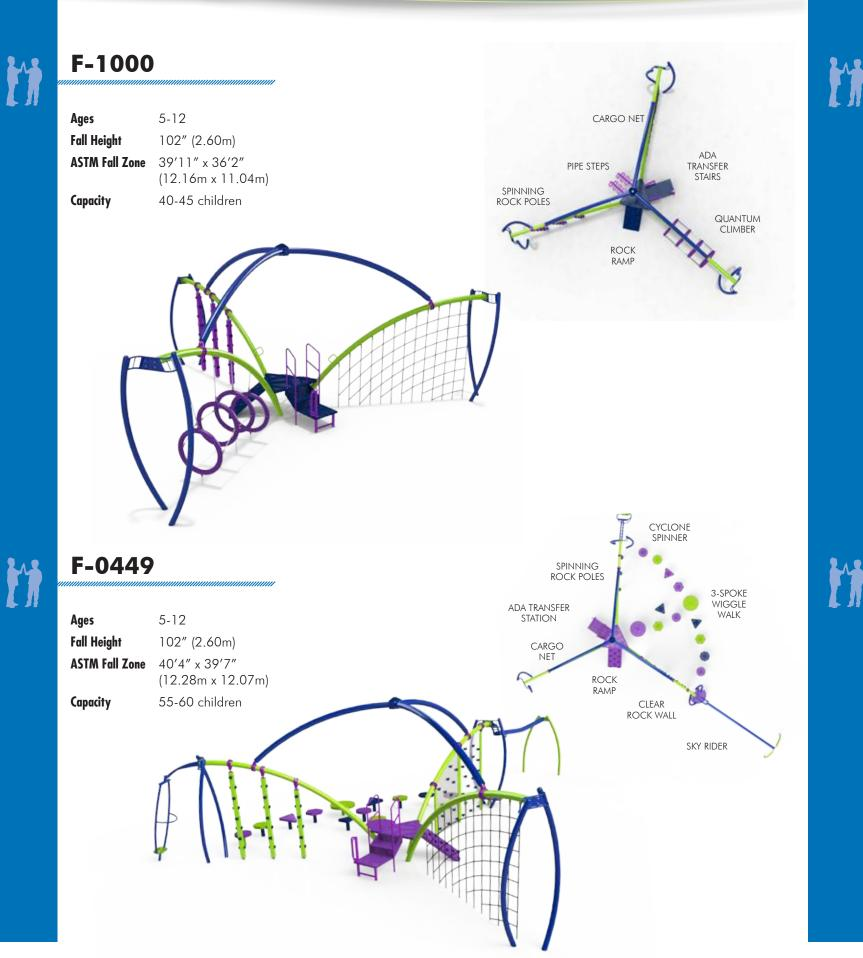
which make it an appealing solution and a remarkable value! The sleek, modern arches promote active movement throughout the play area and also provide clear sight lines for playground supervisors. With kid's imaginations running wild, Fusion is sure to be the coolest playground they will ever experience!

# **Features**

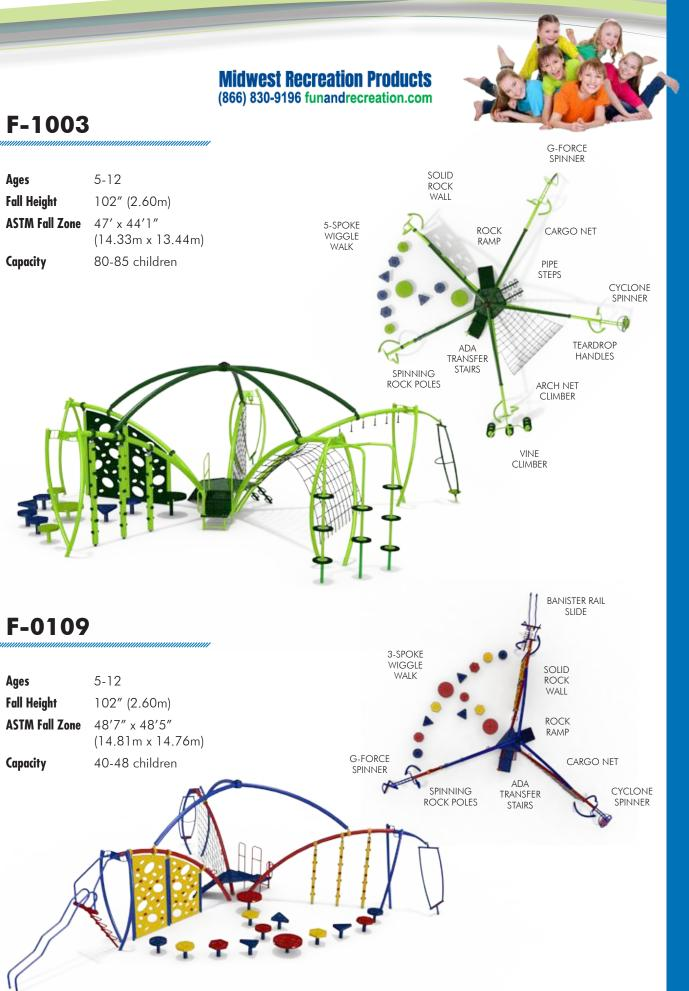
- Deckless play events
- Sleek, modern arches
- 5" O.D. curved post design
- Promotes active movement
- Clear sight-lines
- Non-traditional
- High capacity designs







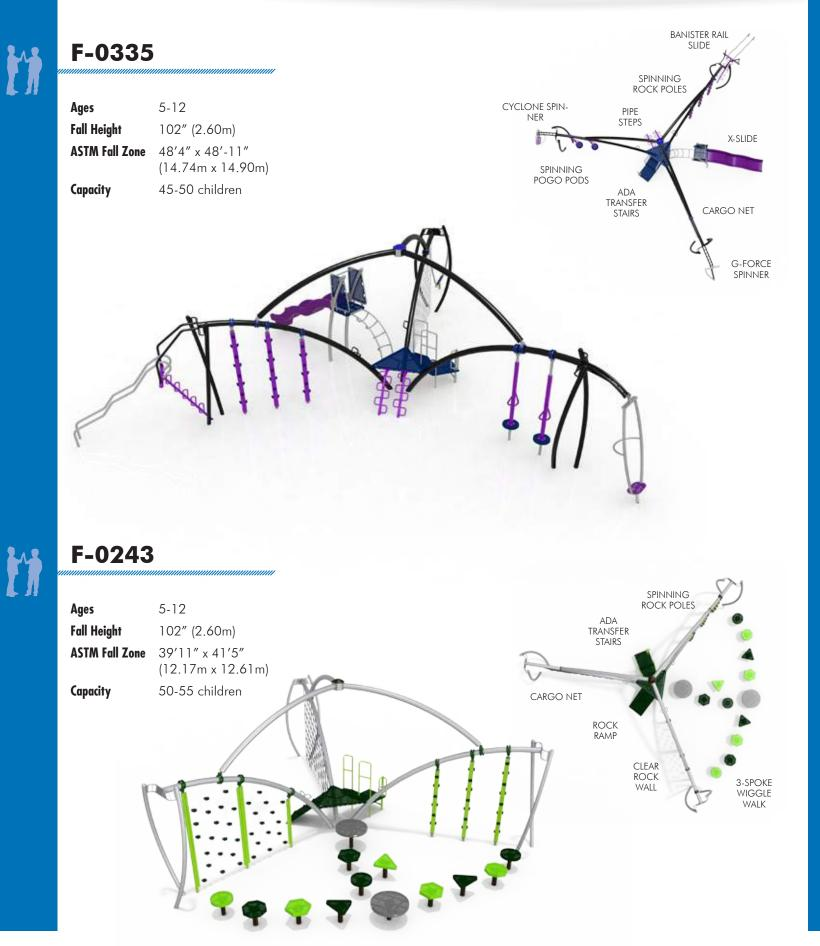
Ages	5-12
Fall Height	102″ (2.60m)
ASTM Fall Zone	47′ x 44′1″
	(14.33m x 13.44m)
Capacity	80-85 children



# **F-0109**

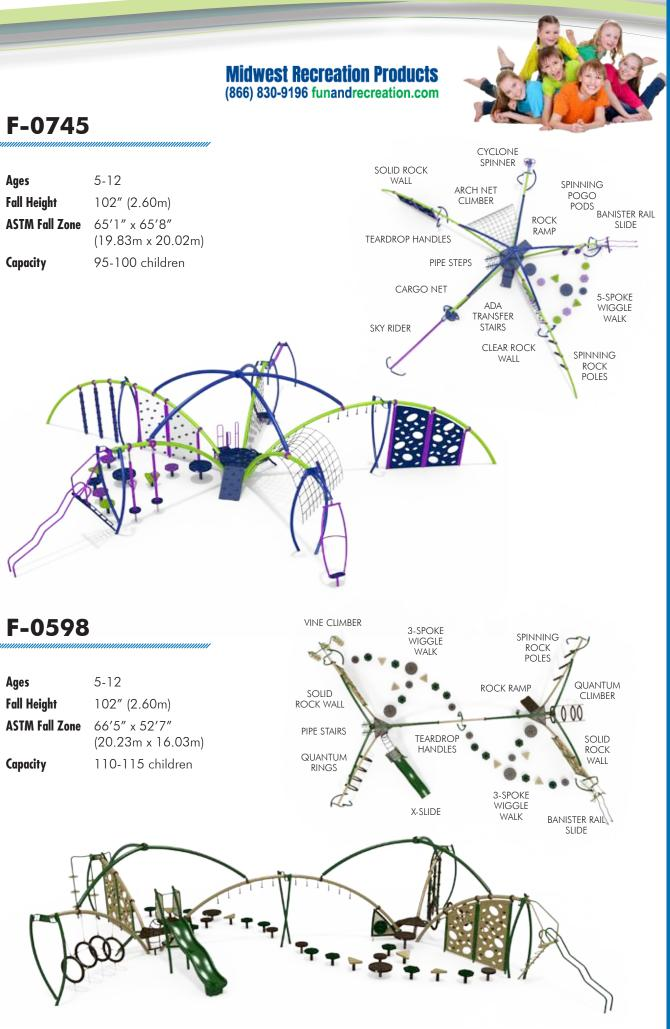
Ages	5-12
Fall Height	102″ (2.60m)
ASTM Fall Zone	48′7″ x 48′5″ (14.81m x 14.76m)
Capacity	40-48 children

**FUSION** systems



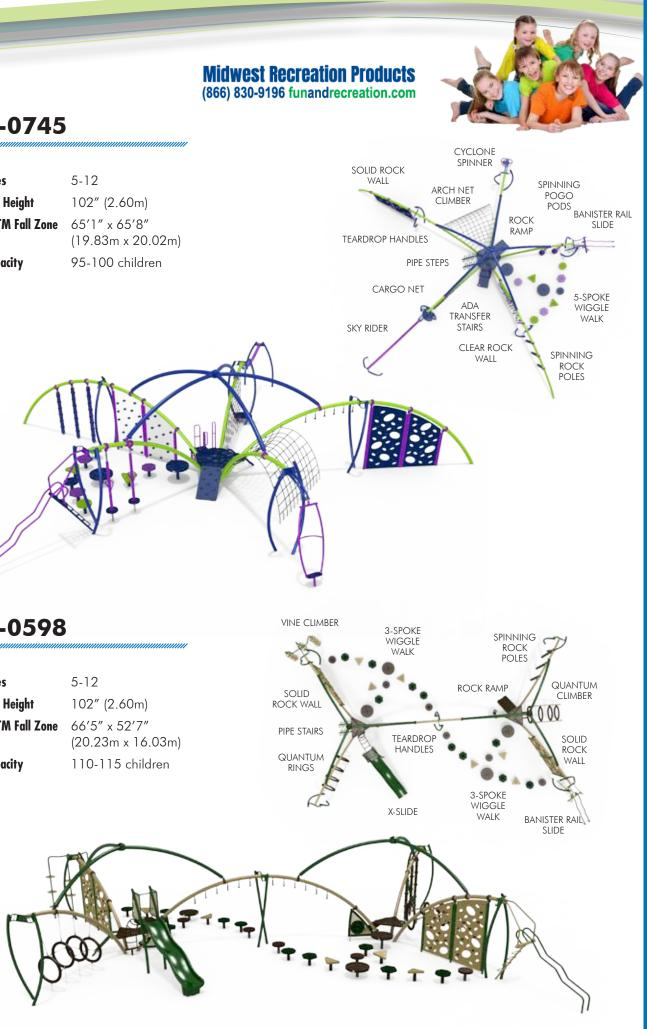
# 5-12 Ages **Fall Height** 102" (2.60m) **ASTM Fall Zone** 65'1" x 65'8" (19.83m x 20.02m) 95-100 children Capacity

M

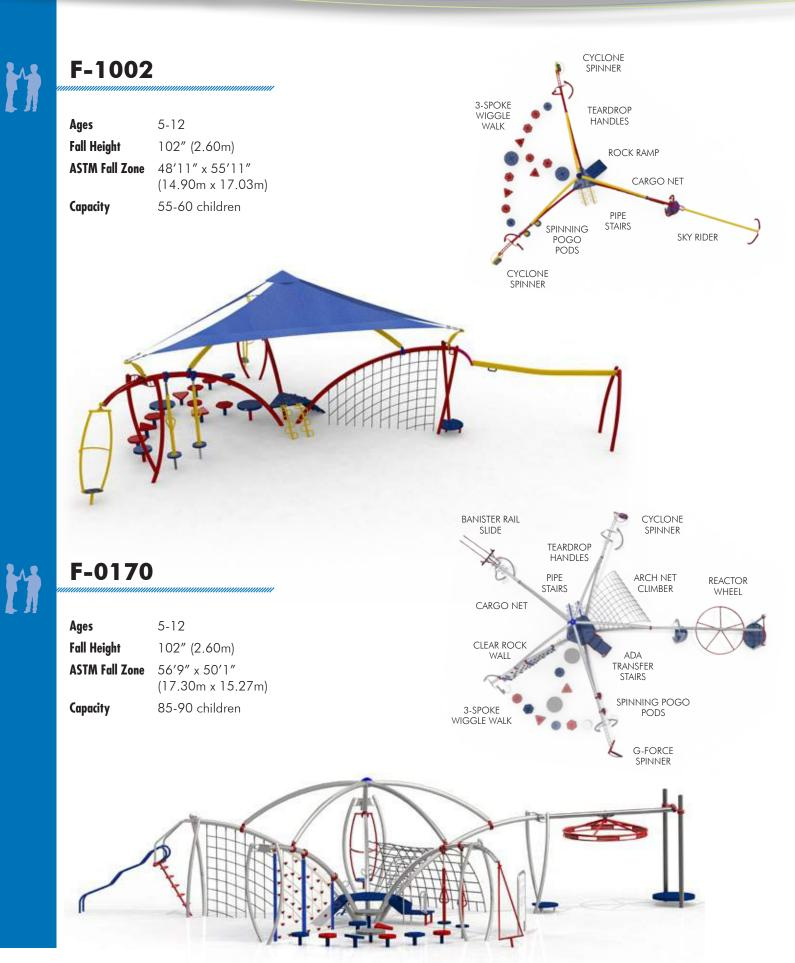


M

Ages	5-12
Fall Height	102″ (2.60m)
ASTM Fall Zone	66′5″ x 52′7″ (20.23m x 16.03m)
Capacity	110-115 children

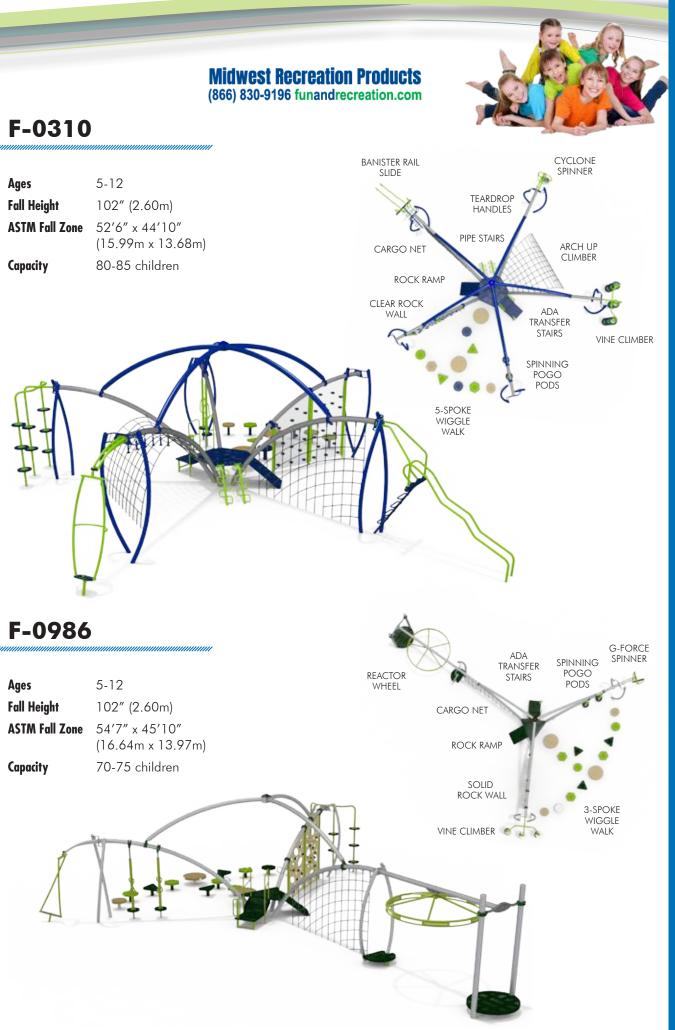


**FUSION** systems



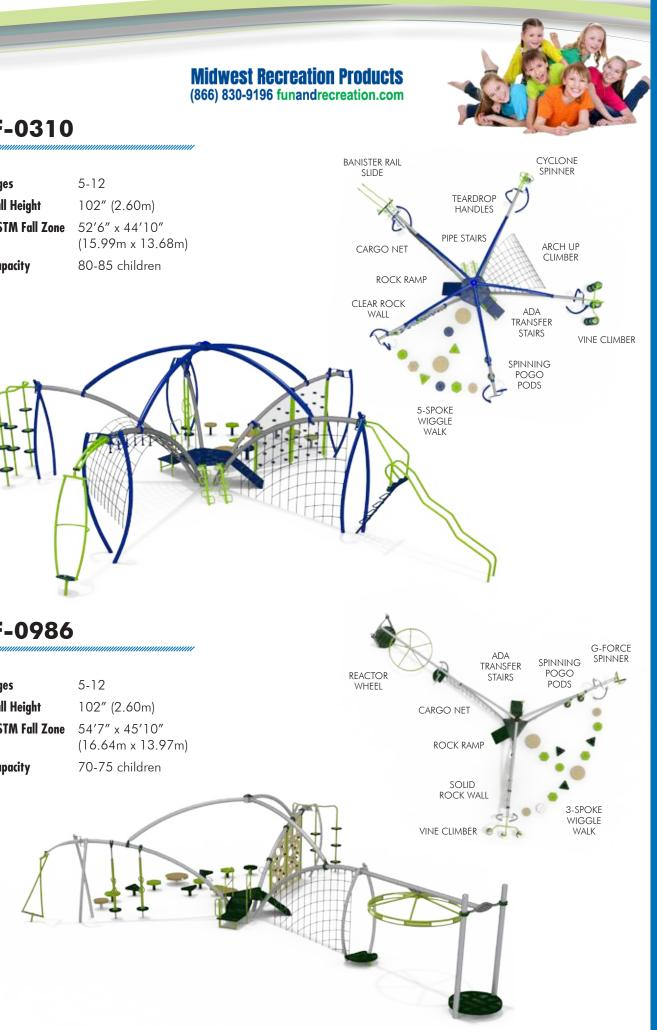
Ages	5-12
Fall Height	102″ (2.60m)
ASTM Fall Zone	52′6″ x 44′10″ (15.99m x 13.68m)
Capacity	80-85 children

M



M

Ages	5-12
Fall Height	102″ (2.60m)
ASTM Fall Zone	54′7″ x 45′10″ (16.64m x 13.97m)
Capacity	70-75 children



**FUSION** systems


# **FUSION EC**

Studies show when children are allowed to play, the self confidence, muscle development, and social skills they gain typically result in better socially-adjusted adults. The Fusion EC system provides play components specifically designed for the development of small children. Its modern arched

design provides a great complement to any play environment.

# **Features**

- Modern arched design
- Great compliment to the Fusion
- Play components designed for the development of small children
- Dozens of possible system combinations
- All events available as stand-alone items, starting on page 89.
- Lower fall heights
- Ideal for ages 2-5





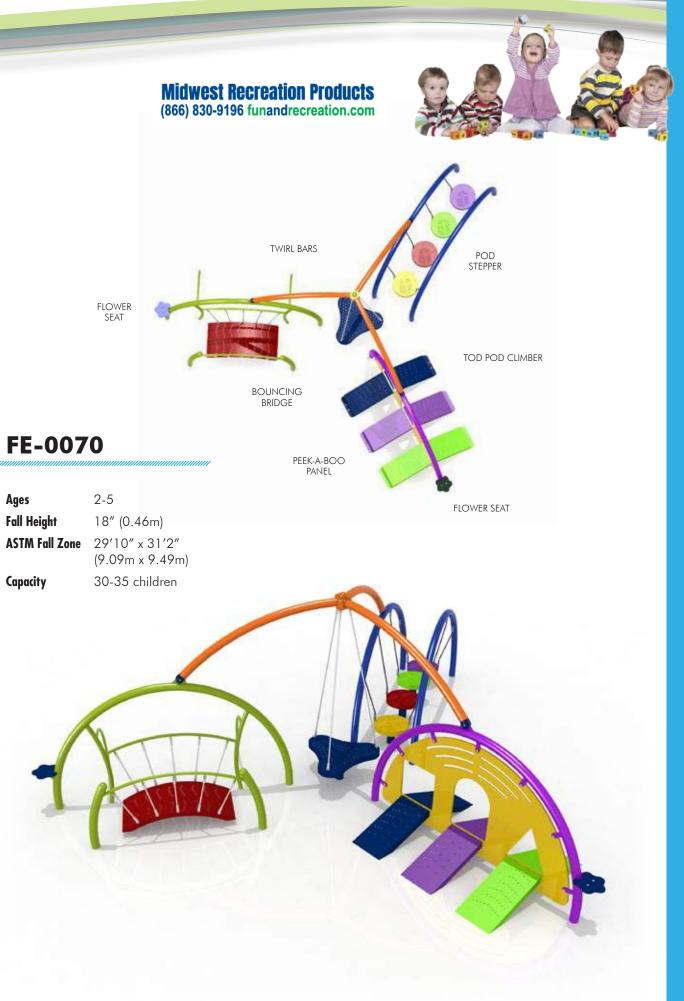




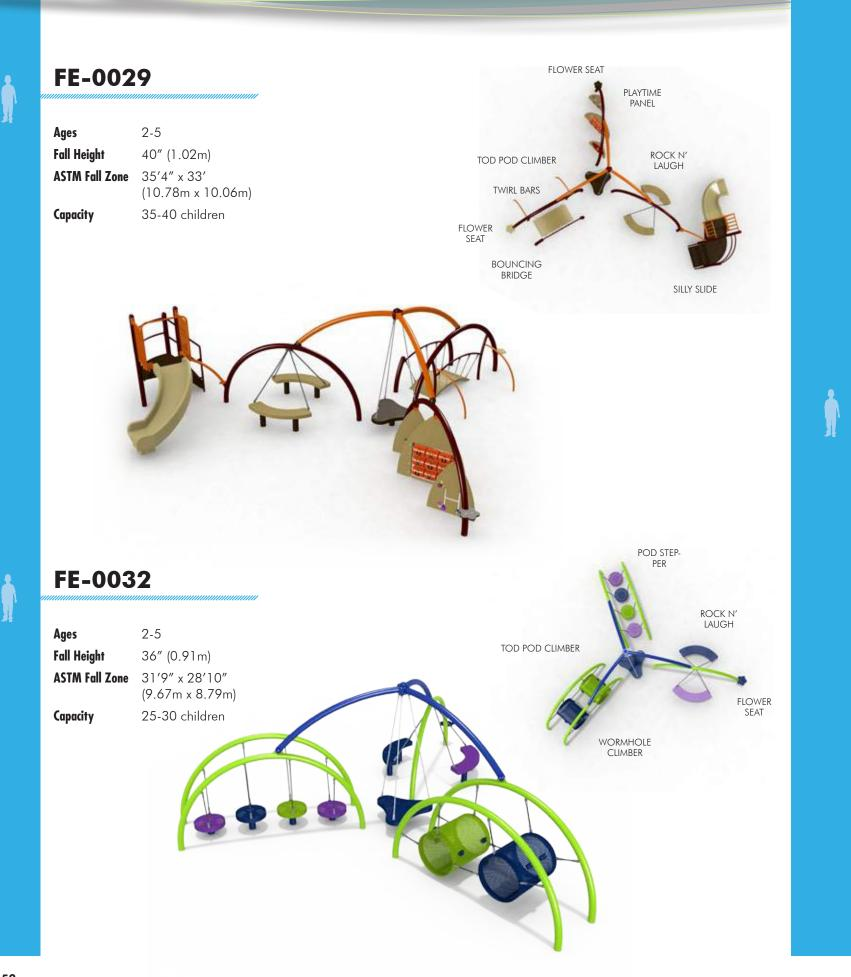
# Midwest Recreation Products (866) 830-9196 funandrecreation.com




Ages	2-5
Fall Height	18″ (0.46m)
ASTM Fall Zone	29′10″ x 31′2″ (9.09m x 9.49m)
Capacity	30-35 children



**FUSION EC** systems






Ages	2-5
Fall Height	40" (1.02m)
ASTM Fall Zone	29′10″ x 31′2″ (9.09m x 9.49m)
Capacity	40-45 children



**FUSION EC** systems







•

**FUSION EC** systems

# **GO PLAY**

Xccent's GO PLAY system is budget friendly, value engineered and packs a full dose of fun for almost any play site!

Choose your level of adventure from 18 different pre-designed play systems!

# **Features**

- Full-sized 48" decks equals more room to play
- Easy, quick connections reduce installation time
- Steel roofs and components provide durability and longevity
- Multiple ground level play events
- Available as inground or surface mount





# Midwest Recreation Products (866) 830-9196 funandrecreation.com







ADA TRANSFER STATION

# **GP-4247**

M

ABACUS PANEL

48″

ARCH UP CLIMBER TEARDROP HANDLES

WAVY SLIDE

Ages	2-12
Fall Height	48″ (1.21m)
ASTM Fall Zone	30′9″ x 25′7″ (9.37m x 7.80m)
Capacity	15-20 children

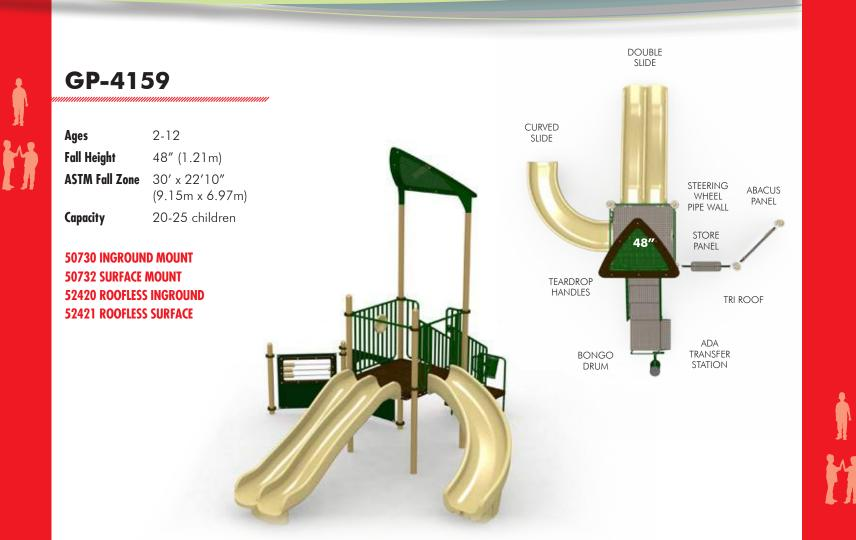
**45745 INGROUND MOUNT** 45746 SURFACE MOUNT **52394 ROOFLESS INGROUND MOUNT 52395 ROOFLESS SURFACE MOUNT** 



M



systems GO PLAY



ARCH UP

CLIMBER

48'

CURVED

SLIDE

WEB CLIMBER

TEARDROP

HANDLES

ADA

TRANSFER STATION





**47733 INGROUND MOUNT** 47732 SURFACE MOUNT **52404 ROOFLESS INGROUND MOUNT 52405 ROOFLESS SURFACE MOUNT** 



systems GO PLAY





**GP-5490** 

Ages	5-12
Fall Height	72″ (1.82m)
ASTM Fall Zone	41′8″ x 31′8″ (12.70m x 9.64m)
Capacity	35-40 children

M

WAVY

SLIDE

48"

VINE

CLIMBER

TEARDROP HANDLES

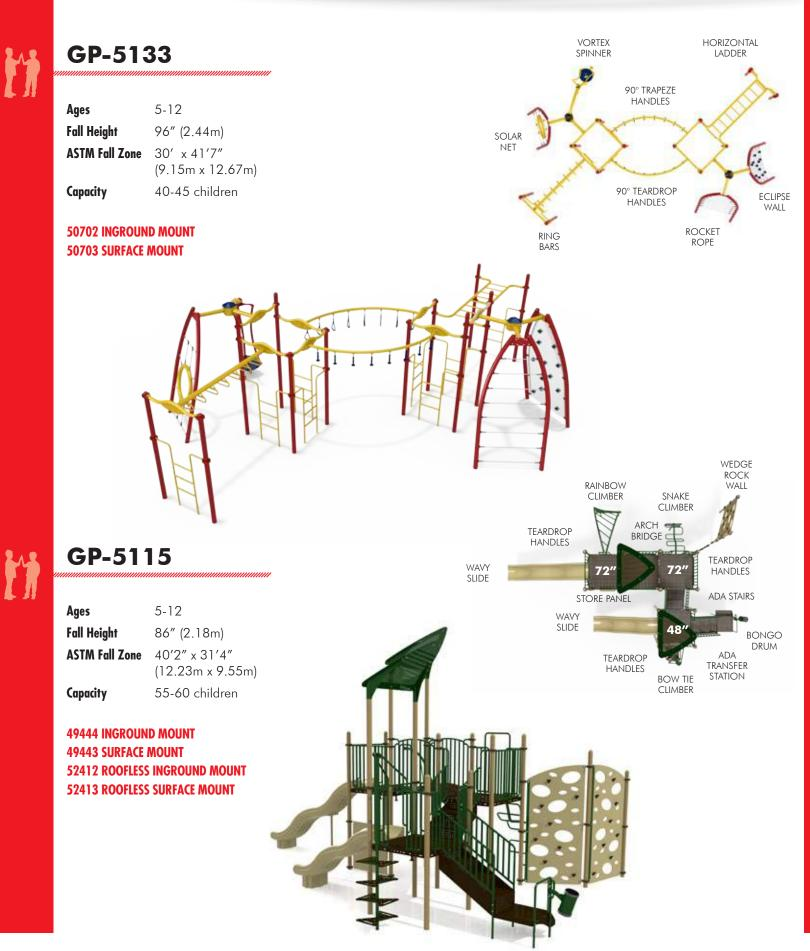
ADA TRANSFER STATION 45749 INGROUND MOUNT 45750 SURFACE MOUNT 52398 ROOFLESS INGROUND MOUNT 52399 ROOFLESS SURFACE MOUNT

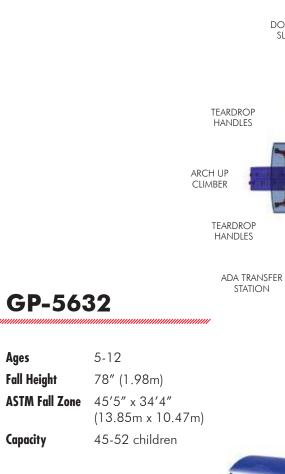
1






# GO PLAY systems





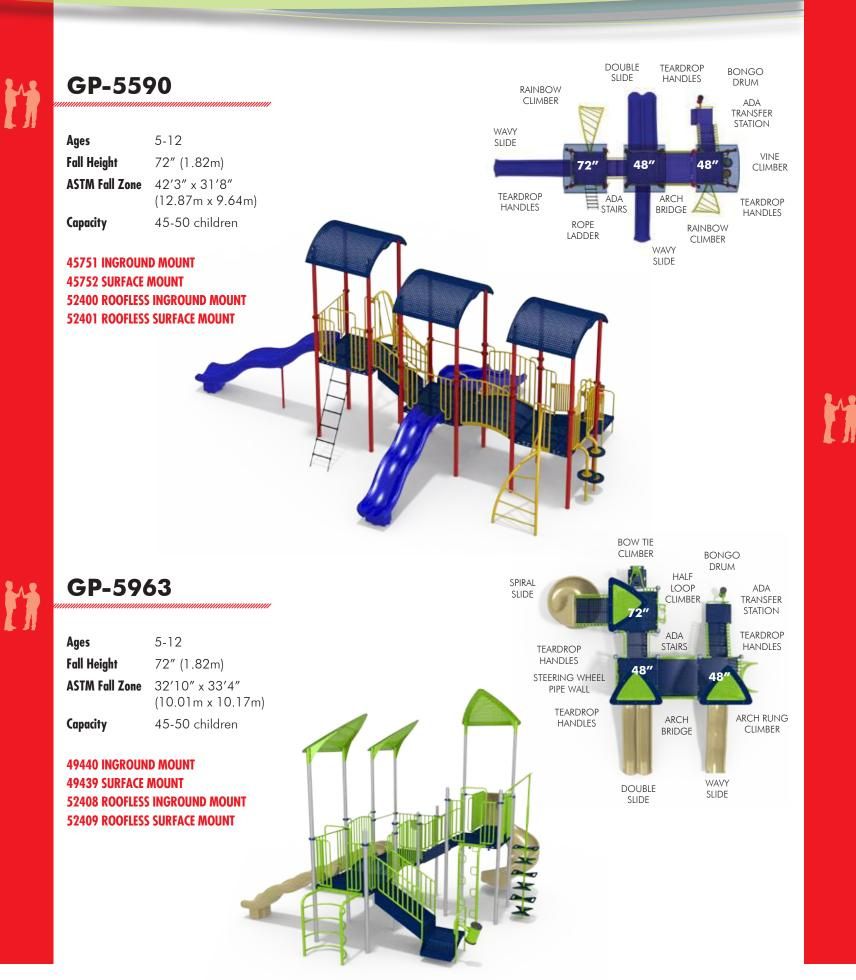
45753 INGROUND MOUNT 45754 SURFACE MOUNT 52402 ROOFLESS INGROUND MOUNT 52406 ROOFLESS SURFACE MOUNT

M





# GO PLAY systems






Ages	5-12
Fall Height	84" (2.13m)
ASTM Fall Zone	38'10″ x 45'10″ (11.38m x 13.98m)
Capacity	55-60 children

47735 INGROUND MOUNT 47734 SURFACE MOUNT **52406 ROOFLESS INGROUND MOUNT 52407 ROOFLESS SURFACE MOUNT** 







Ages	5-12
Fall Height	84″ (2.13m)
ASTM Fall Zone	42′5″ x 38′4″ (12.92m x 11.68m)
Capacity	70-75 children

49446 INGROUND MOUNT 49445 SURFACE MOUNT **52414 ROOFLESS INGROUND MOUNT 52415 ROOFLESS SURFACE MOUNT** 



systems GO PLAY

# LET'S PLAY


## The Let's Play System introduces affordable and compact playground designs for your

big adventures! This Made-in-the-USA product provides a unique appearance for your play area and an engaging experience for your children. The new roof, deck, and climber design makes this easy to install system a must for your next project. And it's solid-steel design (with limited plastic) ensures it will be easy to maintain for its long life!

## Features:

- 2.375" O.D. post design
- Affordable, compact systems
- Unique appearance
- Engaging experience for children
- Solid steel design for long life
- Available in 3 color combinations

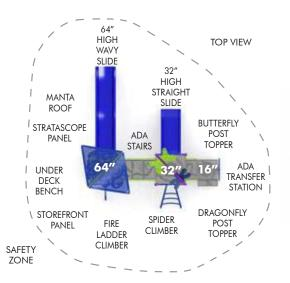




# **Treasure Cove**

Play Events:	8
Ages:	5-12
Child Capacity:	30-35
Max. Fall Height:	64″ (1.63m)
Min. Use Zone:	25′1″ x 26′2″
	(7.64m x 7.98m)

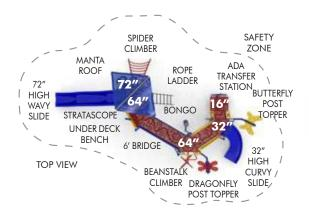
#### 53865 WITH ROOF/POST TOPS INGROUND MOUNT 53867 NO ROOF/POST TOPS INGROUND MOUNT



# Meadow Crossing

Play Events:	8
Ages:	5-12
Child Capacity:	45-50
Max. Fall Height:	72″ (1.82m)
Min. Use Zone:	38'10" x 27'9"
	(11.84m x 8.45m)

#### 53817 WITH ROOF/POST TOPS INGROUND MOUNT 53833 NO ROOF/POST TOPS INGROUND MOUNT





LET'S PLAY systems

# FREESTANDING EVENTS

Want to add even more excitement to your new or existing play area? Xccent Play! has created a new level of spinning, rocking, bouncing and climbing that

children will never forget. Many events are designed with our exclusive Playmotion Technology giving kids a thrill they will want to experience again and again!



## **Millennium Swing**

This basket style swing allows multiple children to experience the thrill of speed and movement while working together to stay in motion.

Basket seat available in Orange or Green. **Max. Fall Height** 96" (2.44m) **Min. Use Zone** 31'4" x 24' (9.55m x 7.32m)

**52549 INGROUND MOUNT** 





3.5" or 5" OD framework One thing never changes: kids and adults love swings! Be sure to complete your play area with an Arch Swing.

 
 Max. Fall Height
 96" (2.44m)

 Min. Use Zone
 24'4" x 24' (7.42m x 7.32m)


 Available with your choice of No-Wrap or Standard Swing Hanger.











# **Tire Swing**

The Tire Swing is the perfect team swing for up to 3 users. The rotating swivel allows the tire not only to swing back and forth, but it also spins while moving.

 
 Max. Fall Height
 96" (2.44m)

 Min. Use Zone
 28'8" x 22'8" (8.74m x 6.91m)



# **Single Post Swing**

One thing never changes: kids and adults love swings! Be sure to complete your play area with a Single Post Swing.

Max. Fall Height 96" (2.44m)

**Min. Use Zone** 23'2" x 24' (7.06m x 7.32m)

• Available with your choice of No-Wrap or Standard Swing Hanger.

# **T-Swing**

The T-Swing is ideal for smaller spaces. It includes (2) wraparound infant seats, hangers, chains, and hardware.

 
 Max. Fall Height
 84" (2.13m)

 Min. Use Zone
 21'3" x 24' (6.48m x 7.32m)

• Available with your choice of No-Wrap or Standard Swing Hanger.

# **Swing Seats**

**A. Wraparound Infant Seat** Colors: Black, Blue, Green, Red, Yellow

**B. Belt Seat** Colors: Black, Blue, Green, Red, Tan, Yellow



Colors: Black, Blue, Green, Red, Tan, Yellow • Available in two sizes; 2-5 years & 5-12 years

 Infant and Belt Seats are available with your choice of No-Wrap or Standard Swing Hanger.



# **Graviton Spinner**

The ultimate G-force playground! The slight tilt creates motion which keeps kids spinning.

Ages	5-12
Max. Fall Height	72″ (1.83m)
Min. Use Zone	17′5″ x 17′5″ (5.31m x 5.31m)
Capacity	5

**41772 INGROUND MOUNT ONLY** 





# **Galaxy Spinner**



The Galaxy Spinner provides a unique spinning motion as the upper frame rotates and each handle rotates independently. Up to seven children can experience a double spin! 5-12 Ages Max. Fall Height 82" (2.08m) **Min. Use Zone** 19'7" x 19'7" (5.97m x 5.97m)

7 Capacity

46601 INGROUND MOUNT ONLY



# **F-4 Quad Spinner**

Each spinner on the F-4 rotates independently, so kids can play alone or in conjunction; shifting body weight to spin faster. 5-12 Ages Max. Fall Height 12" (0.30m) **Min. Use Zone** 21'1" x 21'1" (6.43m x 6.43m)

Capacity

**51929 INGROUND MOUNT 51928 SURFACE MOUNT** 

4









# **Atom Climber**

This climbing challenge adds a distinctive look to your playground! The suspended "nucleus" center attracts kids and expands their climbing adventure. 5-12 Ages Max. Fall Height 88" (2.24m) **Min. Use Zone** 23'3" x 20'3" (7.09m x 2.20m) Capacity 19

**41660 INGROUND MOUNT 52045 SURFACE MOUNT** 



# X-Wave 2



This entire event moves in wave-like motions, alternating on each pivot point. Includes integrated hand holds for those wanting additional stability. Absolutely NO pinch points.

Ages	5-12
Max. Fall Height	42" (1.07m)
Min. Use Zone	35'6″ x 13'3″ (10.82m x 4.04m)
Capacity	20

**50219 INGROUND MOUNT 55966 SURFACE MOUNT** 



# **FREESTANDING** events




## **Sidewinder Climber**

Kids spiral their way from the ground to the top and back down again. It's a great social event too!

5-12 Ages Max. Fall Height 132" (3.43m) Min. Use Zone 18'8" x 18'8" (5.69m x 5.69m) Capacity 12

**41575 INGROUND MOUNT ONLY** 





(X-Beam 5 Section shown)

# **X-Beam Section**

How about a floating balance beam to challenge your coordination! Playmotion technology allows the X-Beam to move side-to-side and up & down. Absolutely NO pinch points. 5-12 Ages

Max. Fall Height 18" (0.46m)

#### Min. Use Zone

X-Beam 3 Section: 23'-6" x 14'-6" (7.16m x 4.42m) X-Beam 5 Section: 30'-1" x 18'-8" (9.17m x 5.69m)

**Capacity** X-Beam 3 Section: 9 X-Beam 5 Section: 15

54170 X-BEAM-3 SECTION INGROUND MOUNT 55962 X-BEAM-3 SECTION SURFACE MOUNT 55710 X-BEAM-5 SECTION INGROUND MOUNT 55964 X-BEAM-5 SECTION SURFACE MOUNT



## **Zoom Line**

Add an exhilarating zip line experience to your playground! Includes deck and ramp take off platform. Overall length can vary from 40' to 90' to fit a variety of spaces. 5-12 Ages Max. Fall Height 60" (1.52m) Min. Use Zone 55'8" x 27'6" (16.97m x 8.23m) to 105'8" x 27'6" (32.19m x 8.23m) Capacity 6

**52490 INGROUND MOUNT ONLY** 







# **Monarch Climber**

Promotes social interaction and challenges kids to climb and transfer from one section to another. They will be having fun while utilizing upper-body, lower-body, and core muscles. The clear panels allow kids to see and compete with their buddies directly across from them – great for play area supervision too! 5-12 Ages

Max. Fall Height	96″ (2.44m)
Min. Use Zone	27'6" x 12'8" (8.38m x 3.86m
Capacity	18

Clear Wall Option – 42964 INGROUND MOUNT ONLY Solid Wall Option – 42965 INGROUND MOUNT ONLY

**FREESTANDING** events



# **Rock n' Rider**

One or two users rock back and forth with a teeter-totter action – riders may sit or gain more momentum by standing. Ages 5-12

Max. Fall Height 28" (0.71m)

**Min. Use Zone** 18'2" x 14'2" (5.54m x 4.32m)

2

Capacity

**55950 INGROUND MOUNT 50218 SURFACE MOUNT** 





# 13' Pyramid Net

The 13' Pyramid Net climber promotes social interaction and safely fits up to 36 kids. Ages 5-12 Max. Fall Height 72" (1.83m) **Min. Use Zone** 29'8" x 29'8" (9.04m x 9.04m) Capacity 36

**52550 INGROUND MOUNT ONLY** 



## **Playmotion Rider**

Get the rush of extreme sports while being safely connected to the ground with the Playmotion Riders! Playmotion technology provides a challenging experience, while promoting balance & coordination. 5-12 Ages

Max. Fall Height 14" (0.36m)

**Min. Use Zone** 14'9" x 12'10" (4.50m x 3.91m)

Capacity







**ALPINE RIDER SKATE RIDER** 54171 INGROUND MOUNT 55945 SURFACE MOUNT

WAKE RIDER 50580 INGROUND MOUNT 54173 INGROUND MOUNT 55946 SURFACE MOUNT 55948 SURFACE MOUNT



SURF RIDER 54172 INGROUND MOUNT **55947 SURFACE MOUNT** 



Ages Capacity



Kids can spin alone or with a friend. They can spin even faster by shifting their body weight! 2-12 Ages Max. Fall Height 12" (0.30m) **Min. Use Zone** 13'8" x 13'8" (4.17m x 4.17m) 2 Capacity

**51885 INGROUND MOUNT 55958 SURFACE MOUNT** 





This single person spinner is designed on an angle which creates an exciting experience.

2-12

Max. Fall Height 27" (0.69m)

**Min. Use Zone** 14'0"x14'0" (4.26m x 4.26m)

**49809 INGROUND MOUNT 49808 SURFACE MOUNT** 





# Petunia **Rocking Assembly**

Four person see-saw style rider encourages teamwork; Seats available in blue or green. 2-12 Ages

Max. Fall Height 24" (0.61m) Min. Use Zone 18'9" x 15'6" (5.74m x 4.72m) 4

Capacity

**41636 INGROUND MOUNT ONLY** 







**CAR SPRING RIDER 52375 SURFACE MOUNT 52376 INGROUND MOUNT** 



**ROCKET SPRING RIDER 52377 SURFACE MOUNT 52378 INGROUND MOUNT** 



**BUTTERFLY SPRING RIDER** 52524 SURFACE MOUNT **52525 INGROUND MOUNT** 



**CATERPILLAR SPRING RIDER 52526 SURFACE MOUNT 52527 INGROUND MOUNT** 



**TURTLE SPRING RIDER 53398 SURFACE MOUNT 53399 INGROUND MOUNT** 



**RABBIT SPRING RIDER 52533 SURFACE MOUNT** 52534 INGROUND MOUNT



All spring riders have the following use zone and fall heights. 2-12 Ages Max. Fall Height 17" (0.43m)

1

**Min. Use Zone** 16' x 16' (4.88m x 4.88m) Capacity



# Periwinkle **Rocking Assembly**

Two person see-saw style rider encourages teamwork; Seats available in blue or green. 2-12 Ages Max. Fall Height 24" (0.61m) **Min. Use Zone** 18'9" x 13'6" (5.72m x 4.11m)

Capacity

**41430 INGROUND MOUNT ONLY** 

2





A single rider rocks back and forth in a see-saw motion; Seat available in blue or green.

Ages	2-12
Max. Fall Height	24″ (0.61m)
Min. Use Zone	15′1″ x 13′3″ (4.60m x 4.04m)
Capacity	1

#### **41735 INGROUND MOUNT ONLY**



# **FREESTANDING** events



# **Ripple**

Smaller version of the X-Wave2 Ripple moves up and down with a gentle wave-like motion; Absolutely NO pinch points.

(3.96m x 7.57m)

2-5 Ages Max. Fall Height 28" (0.71m) **Min. Use Zone** 13'0" x 24'10"

9

Capacity

43968 INGROUND MOUNT 43964 SURFACE MOUNT



**Shamrocker** 

Ages

Capacity

Sway side-to-side on this unique

rocking event; blue or green seats.

2-5

(5.87m x 5.69m)

Max. Fall Height 23" (0.58m)

**Min. Use Zone** 19'3" x 18'8"

3

**55970 INGROUND MOUNT 40260 SURFACE MOUNT** 



Capacity

Aaes

**Dizzy Daisy Spinning Pod** 

Spins with ease while sitting or laying on the seat; Durable handles help kids keep their balance while spinning; Seats available in blue or green. 2-5 Ages

Max. Fall Height	20″ (0.51m)
Min. Use Zone	13'7" x 13'7" (4.14m x 4.14m)
Capacity	1

**55968 INGROUND MOUNT** 41618 SURFACE MOUNT

Ages Capacity

41611 SURFACE MOUNT

# **Satellite Slide**

- Bubble Panel
- Wavy Slide
- Racer Panel
- Space Panel

2-12 Ages Max. Fall Height 48" (1.21m)

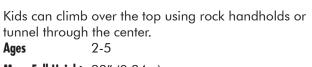
**Min. Use Zone** 26'10" x 15'9" (8.18m x 4.81m) 24 Capacity

46159 INGROUND MOUNT 46160 SURFACE MOUNT









Max. Fall Height 33" (0.84m)

- **Min. Use Zone** 16'0" x 16'0" (4.88m x 4.88m)

**41553 INGROUND MOUNT 52061 SURFACE MOUNT** 

6





Little ones sway back and forth in all directions; Seats available in blue or green. 2-5 Max. Fall Height 20" (0.51m) **Min. Use Zone** 13'3" x 13'3" (4.04m x 4.04m) 1

**55972 INGROUND MOUNT** 

**FREESTANDING** events



# **Silly Slide**

Freestanding 36" high Elbow Slide with user friendly steps. 2-5 Ages Max. Fall Height 40" (1.02m) **Min. Use Zone** 19'5" x 21'11" (5.92m x 6.99m) 8 Capacity

43941 INGROUND MOUNT **43939 SURFACE MOUNT** 





# **Rock-n-Laugh Climber**

Dual sided climber/bench utilizes PlayMotion legs which offers a safe back & forth experience and helps develop balance. 2-5 Ages Max. Fall Height 17.5" (0.44m) **Min. Use Zone** 17'8" x 20'9" (5.38m x 6.32m) Capacity 6

**43935 INGROUND MOUNT** 43881 SURFACE MOUNT



# **Pod Stepper**

	ymotion pods create a			
challenging event with rope handles.				
Ages	2-5			
Max. Fall Height	10″ (0.51m)			
Min. Use Zone	14′8″ x 21′0″ (4.47m x 6			
Capacity	4			

**49708 INGROUND MOUNT 49709 SURFACE MOUNT** 





89





# **Bouncing Bridge**



Suspended bridge with gentle movement. 2-5 Ages Max. Fall Height 10" (0.25m) **Min. Use Zone** 17'5" x 21'8" (5.31m x 6.60m) Capacity 7

**43924 INGROUND MOUNT 43760 SURFACE MOUNT** 



# **Art Arch**

Clear polycarbonate sheet provides a perfectsurface for water-based paints and dry eraseAges2-5Max. Fall Height20" (0.51m)Min. Use Zone13' x 21'9" (3.96m x 6.63m)Capacity4

46011 INGROUND MOUNT 46012 SURFACE MOUNT







ADA rotomolded ramp provides easy access to the playground.

4905306 FLUSH MT RAMP FOR 12" BORDER TIMBERS SINGLE SIDED RAMP 4905506 FULL RAMP SYSTEM FOR 12" BORDER TIMBERS DOUBLE SIDED RAMP



# Peek-a-Boo Climber

Three different shaped cut-outs allowpassage through the panel.Ages2-5Max. Fall Height20" (0.51m)Min. Use Zone17'6" x 21'9" (5.33m x 6.63m)Capacity12

43920 INGROUND MOUNT 43734 SURFACE MOUNT

# Sand & Water Activity Table

Activity TableAges2-5Max. Fall Height12" (0.30m)Min. Use Zone16'10" (5.13m)Capacity4

52532 INGROUND MOUNT 52548 SURFACE MOUNT





# Safety Sign

We encourage the inclusion of a safety sign with each play system keeping your playground visitors informed and safe; Custom text options available.

#### 42073 AGES 5-12 INGROUND MOUNT ONLY 42074 AGES 2-5 INGROUND MOUNT ONLY 42072 AGES 2-12 INGROUND MOUNT ONLY



# **Border Timbers**

Durable molded polyethylene timbers create a cost-effective and easy-to-install border system for your playground; One spike is included with each timber; Measures 4' length with 12" height

#### 4354806 4'x1' TIMBER W/ SPIKE

**FREESTANDING** events

# COMPONENTS

The component section uses key codes, shown below, to help identify which components are available for each playground series. Some components are only available at certain heights and these exceptions are noted within the description.


# Component Key:




G Go Play

# Decks

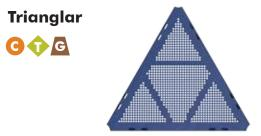
Square



Hex C C







Half-Square







## **ADA Stairs**

#### **ADA Transfer Station**

• Transfer Station is handicap/ wheelchair accessible, allowing children to access other events on the play system



#### ADA Deck to Deck Stairs

- 16" 56" heights
- Creates additional accessible opportunities for users
- Includes handrails



COMPONENT KE



r: 📕 FUSION 🕂 TRIAX 😋 CLASSIX M MOLECULE 🧟 GO PLAY

# **Bridges**

#### **Incline & Straight Bridge**

- 4' & 8" lengths
- Available up to 96" high







#### **Playmotion Overpass Bridge**

- 8' length only
- Uses Playmotion hinges connecting oval shaped platforms creating a fun path from deck to deck
- Deck heights of 48" or less

C



#### Arch Bridge

- 4' & 8" lengths
- Available up to 96" high



#### **Curved Bridge**

- Adds unique look to Classix playgrounds
- Avaiable up to 96" high
- Full 48" wide

C





#### **ADA Access Ramp**

12' lengths
Access ramp has a 1:12 incline ratio
Available up to 96" high





#### Rope Passage

- 4' & 8' lengths
- UV stabilized, high tenacity 16mm steelreinforced rope
- A challenging path from one deck to the next
- Maximum deck height: 48"



#### Midwest Recreation Products (866) 830-9196 funandrecreation.com



# **COMPONENTS** bridges

# **Slides**

Durable rotomolded slides made with UV inhibitors which resist color fading.



#### Wide Slide

- Available in 32" height •
- Toddler friendly slide with an extra • wide bed
- Available with hood





#### **Double Dip Wavy Slide**

• Available in 40"-48" heights

the other has a bump, giving two

- One slide has a deep slope while •
- sliding experiences in one! • Available with hood





#### **Sectional Slide**

- Available in 56"-96" heights ٠
- Sectional slide allows for extra • customizing in designing your playground
- Slides are available in straight, • curve, snake, elbow, and double wave options
- Comes standard with star gate hoods



## **Sectional Slide Configurations**





#### X-Slide

- Unique standalone slide or Fusion slide; 60" height
- F G M



#### **Right Curve Slide**

- •
- Available with hood





#### **Single Straight Slide**

- 24"-64" heights 🕦 G
- Single bed, rotomolded slide
- Available with hood



- •
- •

• Available in 32"-48" heights 90° single bed curved slide



#### **Spiral Slide**

- Available in 72" height only
- Single-piece rotomolded • spiral slide spins 360° comes standard with hood



Available in 40"-72" heights • Single bed slide with two dips for added fun!

Available with hood

COMPONENT KI







#### **Double Straight Slide**

- Available in 32", 56", and 64" heights
- Double bed rotomolded slide
- Available with hood






#### **Triple Bed Slide**

- Available in 68"-76" heights
- Available in Red, Blue, Hunter Green, and Yellow
- Single piece triple bed slide with three ways to slide
- Race your friends to the bottom!
- Special deck addition required

#### C



#### 60" Snake Tunnel

- Can be used to connect two decks of the same height, or installed to allow for a 24" incline
- Great deck to deck transition
- Spans 60" in length
- Constructed with peek-through holes

### C

#### **Triple Racer Slide**

C

- Available in 56"-96" heights
- Triple slide with room for three to race!





# **Crawl Tunnels**

#### **Bubble Tunnel**

- An interesting transition between decks
- Offers unique views from inside the tunnel
- Render shows two tunnels; one tunnel has a 24" incline





#### 48" Straight Tunnel

- Can be installed as a deck to deck transition or at ground level for a great under deck event
- Constructed with peek-through holes



# **Climbers**



#### Spline Climber

- For 56"-60" deck heights only
- Climb up using the molded polyurethane handles or swing from the under arch tear drop handles



#### **Snake Climber**

- 48"-72" heights
- Steps change in direction as the climber curves





#### Arch Rung Climber

- 24"-96" heights
- Sturdy steel pipe construction
- Inverted arch design allows for an easy climb to the platform







#### Rope Ramp

- 32"-92" heights
- A climbing event mixing rope climbing and a rock ramp





#### **Rainbow Climber**

- 40"-72" heights
- Twisted, heavy gauge steel with a powder coated finish
- The shifting axis of this climber provides extra challenge!





#### **Stepping Stone Climber**

- 24"-40" heights
- Provides a circuit to functionally link play components





#### **Rope Ladder**

- 32"-96" decks
- A challenging climb to the top
- UV stabilized, high tenacity 16mm steel-reinforced rope



#### Spiral Leaf Climber

- Available in 32"-72" heights
- Step and spin your way to the deck





#### Fireman's Pole

- 32″-72″ heights •
- Kids can slide down or climb up the steel pole for a more challenging experience







- •

#### Web Climber

- Available in 32"-72" heights
- Edges of climber change in distance and depth for a more challenging climb, while the center path has consistent rungs for younger travelers





## **Bedrock Climber**

- .

C

103

#### **Arch Up Climber**

• Available at 40"-48" heights

Genuine rock climbing experience wit textured hand holds for better grip





• Available in 40"-48" heights Classic rotomolded climber allows for a safe climb

COMPONENT KE



r: 📕 FUSION 🕂 TRIAX 😋 CLASSIX M MOLECULE 🧟 GO PLAY



#### **Super Loop Climber**

- Available in 36"-96" heights
- Multi-directional loops make for a challenging climbing experience!



#### **Disc Climber**

- 24"-72" heights
- Allows for active climbing or a place to rest and socialize
- Multiple steel stepping or sitting plates create a fun and physically challenging climbing path





#### **Rock Ramp**

- Available in 28"-72" heights
- Fun way to gain deck access with rock hand holds for firm grip •

F 🗘 G 🖾





- G

#### **Double-Up Climber**

- Available for 48" height
- Unique climber uses combination of cargo net and steel vertical climber for two ways to climb







## Half Loop Climber

- 36"-60" heights
- Use vertical loops to climb



#### **Vertical Ladder Climber**

• 36" & 48" heights • Economical and efficient climber

COMPONENT K



: F FUSION 🕂 TRIAX 😋 CLASSIX M MOLECULE 🧟 GO PLAY

106



#### **Inclined Under Rung**

• Fun deck-to-deck climber changes 24" in elevation

C



#### Cargo Net


• Durable climber made with UV stabilized, high tenacity 16mm steel reinforced rope

# F 🗘 G M



• Use vertical loops to climb







- - C

#### Log Stepper

• Unique balancing activity with textured coating for improved grip

A



- •



#### **Mountain Climber**

• Available in 40"-72" heights

• Offers climbing options from deck to deck and ground to deck using UV stabilized, high tenacity 16mm steel-reinforced rope



#### **Clear Rock Wall**

• First see-through rock wall in the playground industry!

Made with super tough polycarbonate plasic, provides clear sight-lines

• Optional standalone play with the Clear Wedge Wall







#### Solid Rock Wall

- Open design increases visibility •
- Double bolted rock handholds for extra strength and no twisting
- Optional standalone play with the Solid Wedge Wall



#### Ladder Wall

A

• Eye-catching ladder design



#### **Apex Climber**

Ô

- Challenging climb to the top
- Powder coated steel support tube





climber

#### Arch Net

- Available only for 5-Spoke Fusion
- Fun climber using UV stabilized, • high tenacity 16mm steel reinforced rope





#### **Petal Post Climber**

• Unique shaped multi-user





#### **Quantum Climber**

• Durable PVC-coated rings provide challenging climb



COMPONENT





#### **Vine Climber**

- Allows for active climbing or a place to rest and socialize
- Eight steel stepping or sitting plates create a fun and physically challenging course



#### **Banister Rail**

• Unique slide experience pairs speed with balance





#### Vertical HDPE Climbing Wall

- Challenging, vertical climbing activity with rock hand holds
- 40"-48" deck heights







#### **Waveform Climber**

Balance beam-like event combined with • ropes provides a challenging path





## **Pipe Steps**

 Challenging step-up exercise F

#### **Tachyon Climber**

• Ropes aid in transferring between two stepping stones creating a fun link to other events





COMPONENT KE



Y: F FUSION ጥ TRIAX 😋 CLASSIX M MOLECULE 🧟 GO PLAY



#### **Ground to Deck Stairs**

- Available in 24"-60" heights
- Provides easy access to mid-level decks

F G G



#### **Rock Slide Climber**

Ø

- Available for 60" height
- Made with super tough polycarbonate plastic allows for clear site lines with rock handholds for firm grip













#### Ship's Ladder

- Available in 48"-96" heights
- Space-efficient secondary access









# **Pod Climbers**

- Available as an independent play pod system or as an attached event
- Small footprint allows for major play value in the smallest of play areas
- Fully interchangeable with all systems





- A. Clear Eclipse
- B. Rocket Rope
- C. Luna Ladder
- **D. Solid Eclipse**
- E. Solar Net
- F. Comet
- **G. Vine Climber**



# **Overhead Climbers**



#### 90 Degree Teardrop, Trapeze, or D-Ring Bars

- D-Ring Handle provides a stable horizontal bar to grasp
- Swinging teardrop handles create a dynamic play experience with a comfortable secure grip
- Trapeze Handle (shown) offers a hanging plastisol coated handle for a comfortable, secure grip





#### **Bridge Under Rungs**

- Mounted under arch brides
- Upper body builder •

Ô



• Ladder-style overhead bar with wavy profile for added difficulty







#### **Chin-Up Bars**

• Can be installed at varying heights depending on design



#### Hang n' Twirl

- Bolt mounted attachment
- •



#### Teardrop or Trapeze **Overhead Ladder**

- Choose to swing across the Trapeze Handles or Teardrop Handles. See who can hang on the longest
- Builds upper-body strength





Available under a 5' Triax deck



#### **Horizontal Ladder Bars**

- Straight horizontal bars with multiple rungs •
- Heavy gauge coated steel
- Optional Overhead Access Ladder shown



#### **Straight Ring Bar**

- Climb hand over hand from end to end with this fun overhead climber
- Optional Overhead Access Ladder shown







#### **Spinning Pogo Pods**

- Fun simulation of a pogo stick with a spinning motion
- Spring loaded for smooth operation

# F C M



**Snake Bars** 

• Horizontal bars with curvy path positioned rungs for a more challenging traverse





- F C M

# **Motion**

#### **Dueling Spinners**

• Textured, non-skid surface promotes positive footing Spins freely, allowing for ease of motion • Includes Cyclone and Vortex spinners

F C M



### **Spinning Rock Poles**

• Climb, transfer and spin!

COMPONENT






: F FUSION 💠 TRIAX 🕝 CLASSIX M MOLECULE 🙆 GO PLAY

#### **Cyclone Spinner**

- Kids can play alone or together, shifting their weight to spin
- Textured, non-skid surface promotes positive footing







#### **G-Force Spinner**


- Support bar enables the rider to apply more force
- Textured, non-skid surface promotes positive footing
- Spins freely, allowing ease of motion



#### **Vortex Spinner**

- Unique shaped spinner that's as fun to watch as it is to spin
- Textured, non-skid surface promotes positive footing









#### Sky Rider

- One-piece solid aluminum track
- Trolley car is designed with water-tight bearings for a long lasting smooth ride
- The angled track provides an extra burst of speed!





# **Functionally Linked**



#### Wiggle Walk

- Playmotion technology polymer leg allows movement without springs
- Available in (4) different shapes

# 🖪 💠 🖸 🕅 🖾



## **Spring Pods**

## **Stepping Stones**

- 6", 12", 18", 24" & 30" heights
- Stationary different shaped platforms, place at different heights to increase the level of difficulty

### F 🗘 🖸 🕅 🖸

#### **Freestanding Disc Climbers**

- Available in 1'-6' heights
- Allows for active climbing or a place to rest and socialize
- Multiple steel stepping or sitting plates create a challenging climbing path







**Midwest Recreation Products** (866) 830-9196 funandrecreation.com

• Sealed spring system requires virtually no maintenance • Coated non-skid pod surface promotes positive footing





#### **Reactor Wheel**

- Multiple options available
- Transfer from one system to the other in one sweeping spin
- Accommodates up to five children ٠
- Available as a transition or as an out event
- Available as a freestanding or attached event



#### **Tad-Pole Talk Tubes**

• Set of 2

• Talk to your friends from across the playground!







#### **Bounce Board Rider**

• Spring loaded platform with attached spin-pod platform allows dual use





• Great spot to take a break and socialize





# Bongo Drum (Post Mount)

G

#### Stratascope (Post Mount)

• Discover what's off in the distance; look for your family and friends; explore other worlds with your imagination

GG





#### **Steering Wheel (Post Mount)**

• Take a leisurely drive or pretend you are racing with the wind blowing through your hair using the spinning steering wheel



• Play your own beat, make your friends dance



#### **Under Deck Teardrop Handles**

• Set of 2

Hang around with a friend while swinging back and forth and socializing





# Roofs



#### Tri-Roof

• Compact steel design mounts to two posts

GG



#### X-Roof


• Unique design mounts to two posts giving playgrounds a new look





coated steel roof with perforated design blocking direct sunlight

Ð





#### Shingle Rooftop

C

• Rotomolded shingle design is a classic playground look



#### **Ribbed Rooftop**

- rooftop!
- well with any style







#### **Post Toppers**

- Multiple options available
- Use your imagination If you have an idea for a post topper, just ask, our in-house designers will help you create your vision



#### **Contour Rooftop**

- Steel rolled rooftop for added durability •
- Modern, rounded design





#### **Midwest Recreation Products** (866) 830-9196 funandrecreation.com



• Fun twist on a classic square

• Clean rotomolded design works



#### **Hex Rooftop**

C

- Large rotomolded rooftop provides more shade and sun protection
- One piece mold fits applications using hex decks







# **Fabric Shades**

- Fabric shades are semi-tensioned and stable, offering an ideal shade solution
- The fabric's knitted and lock-stitched construction prevents tearing and fraying •
- Flame-resistant, UV-stabilized cloth ensures that colors remain vivid for years to come ٠
- Available in Square, Sails, and Hexagonal shapes with multiple sizes



Four-Post Modular Shade








**Fusion Modular Shade** F

#### **Classix Modular Umbrella Shade**

• Available in single or 6-post configurations



# **Standard Activity Panels**




Abacus

QRSTU VWXYZ ABC-123

ABCDE FGHIJK

LMNOP

Art





**Bell Barrel** 



**Braille/Shapes** 





Tactile



Bubble

Bulls-Eye

Chime

**Diagonal HDPE** 



Double Bongo

Firetruck

Worm Maze

ADA Double Bongo




Firetruck Instruments & Stratascope



Fun With Math











Labyrinth

**Police Car** 



**Pipe Wall Barrier** 

Portal



00 00 00 

**Scavenger Hunt** 

Pipe Barrier w/ Double Steering Wheel

School Bus



Piston

**Spinning Puck** 





**Spruce Barrier** 





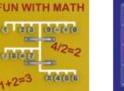
**ABC Panel** 

**Hourglass Panel** 













**Globe & Home** 



Hourglass



Plunk-It



**Vertical Barrier** 

# Uni Panels 🕁 🖸 🚳

The Uni Panels provide a unique, architectural appearance and offer flexibility with the fun, creative inserts to please all your adventurers!

#### Features:

- Durable punched steel construction with PVC-coated trim for a multi-color look
- 11 available Uni Panel events
- Meet CPSC and ASTM safety requirements

# **Available Uni Panels**













Tic-Tac-Toe



**Time Teller** 



**ADA Driver** 



**ADA Stratascope** 







# **Custom Panels - Explore the Possibilities!**





DON'T MISS THE BUS

**COMPONENTS** custom activity panels



No.

Xccent Fitness is a U.S. manufacturer of premiere outdoor fitness and wellness equipment made for the well-being of children, young adults, adults, and seniors to enjoy in the great outdoors. **Xccent Fitness makes outdoor fitness opportunities available to everyone.** 

The Active Outdoor line consists of over 33 pieces of outdoor exercise equipment addressing: cardiovascular training, stretching, upper body, core, and lower body strengthening.

Motion Wellness Systems is a playground for adults to improve strength, posture, balance, and coordination, which helps decrease falls and increases overall fitness ability. Motion Wellness Systems are not just fitness equipment, they are a means to improve quality of life while socializing and having fun.

Midwest Recreation Products (866) 830-9196 funandrecreation.com







# ACTIVE











PULL-UP & DIP **STATION** 



**KNEE RAISE &** DIP COMBO



RECUMBENT BIKE



PUSH UP



**Midwest Recreation Products** (866) 830-9196 funandrecreation.com

COMBO

135





SINGLE INFO. SIGN



LARGE INFO. SIGN

**FITNESS** 





DOUBLE **STRETCH** 

**BALANCE BEAM** 



**DBL LOWER BACK TRAINER** 

**ELLIPTICAL** 

**TWIST & STRETCH** 

COMBO



**AIR SKIER** 

**TWIST & STRETCH** 



**STANDING HIP TWIST & STRETCH** 

**AIR STRIDER** 



**STEP & BALANCE/ DBL HIP TWIST** 

**UP BARS** 

**DOUBLE HIP** TWIST



**TWIST & DBL** HAND BIKE



STRETCH

137



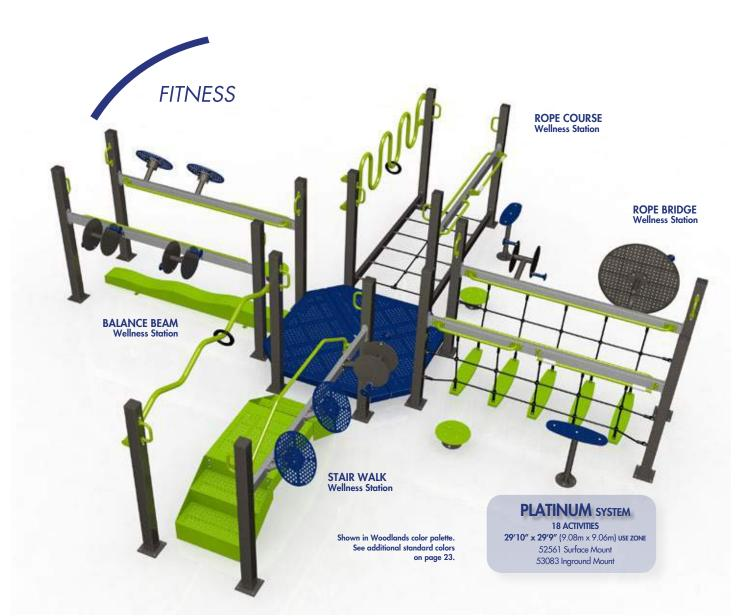
**STEP & BALANCE/ SITTING HIP TWIST**  **STEP & BALANCE/ DBL HAND BIKE** 



TAI CHI/ **DBL HAND BIKE** COMBO



SINGLE LOWER BACK TRAINER







1. Fitness Steps

**Rope Bridge Wellness Station - 5 ACTIVITIES** 

#### 15'9" X 11'2" (4.80M X 3.40M) USE ZONE **SURFACE MOUNT: 52567 STANDALONE INGROUND MOUNT: 53084 STANDALONE**

- 1. Rope Bridge Walk
- 2. Sitting Hand Throttle Bar
- 3. Balance and Hip Twist
- 4. Shoulder Wheel
- 5. Hand Bike 🔏



- 4. Balance and Hip Twist

## **Rope Course Wellness Station – 4 ACTIVITIES**

15'9" X 11'2" (4.80M X 3.40M) USE ZONE **SURFACE MOUNT: 52570 STANDALONE INGROUND MOUNT: 53087 STANDALONE** 

- 1. Rope Net Floor
- 2. Snake Pipe with Hand Ring
- 3. Balance and Hip Twist
- 4. Sitting Hand Throttle Bar



## Stair Walk Wellness Station - 4 ACTIVITIES

15'9" X 11'2" (4.80M X 3.40M) USE ZONE **SURFACE MOUNT: 52568 STANDALONE INGROUND MOUNT: 53085 STANDALONE** 

2. Zig Zag Pipe with Hand Ring 💰

3. Hand Bike 獚

4. Tai Chi Wheels



## **Balance Beam Wellness Station - 5 ACTIVITIES**

15'9" X 11'2" (4.80M X 3.40M) USE ZONE SURFACE MOUNT: 53122 STANDALONE - 52569 ADD-ON INGROUND MOUNT: 53086 STANDALONE - 53127 ADD-ON

1. Balance Beam

- 2. Hand Bike (2x) 🅉
- 3. Tai Chi Wheels 🕉





Our origins began in the 1980's as a designer and supplier of commercial site furnishings for the parks and recreation industry. A division of Xccent, Inc., we combine our years of experience with quality workmanship and create site furnishings for every personality, environment, and occasion. All products are expertly crafted, incredibly durable, and friendly for every budget.

#### Manufacturing:

Xccent Site Furnishings is proud to be part of the Made in the USA tradition. Our finished products, using US origin manufacturers, are made at our facility in Minnesota. Many US based workers and businesses contribute to the creation of our furnishings.

#### Sustaining:

As responsible citizens of our planet, Xccent Site Furnishings is environmentally committed to reevaluating our manufacturing processes which reduce energy consumption. In addition, we are focusing on waste reduction and utilization of materials with recycled content in our steel seats & frames, our packaging, and introducing recycled plastic into our collection of products.

#### **Continuing:**

As Xccent Site Furnishings continues to introduce new products, we encourage you to dream. Inspired by your imagination and vision, Xccent Site Furnishings transforms concepts into reality. We will collaboratively design and create unique and timeless furnishings to personalize your outdoor environments. Please contact us or one of our representatives and we'll get started.











BENCH: 8', Without Back, Surface Mount, Black Frame, Yellow Seats

# **First Avenue Benches**

he First Avenue Collection is the perfect combination of contour and comfort. The rolled formed steel with its rounded edges and arm rests make this bench a favorite for any setting. The seat and back are covered with our super durable plastisol coating providing a low maintenance, rust/corrosion resistant finish. The steel framework is finished with our beautiful yet corrosion and fade resistant powder coating.

- Frame Finish done in powder coating
- Seat/Back done in plastisol coating
- Available Lengths: 6' and 8' (w/center armrest) •
- Available with or without back

# **First Avenue Waste Containers**

he First Avenue Collection is also available with matching waste containers.

- Plastisol finish •
- Optional 32 gallon liner
- Lid Option:
- Round Steel Low Profile
- Round Plastic Dome with Door
- Round Plastic Low Profile with Door
- Round Plastic Low Profile





# **Park Benches & Tables**

he Park Collection offers a traditional wood slat appearance (without the maintenance of wood). The seats and top are constructed of heavy duty steel and covered with our super durable plastisol coating. This superior coating provides a low maintenance, rust/corrosion resistant finish.

Bench and Table Available Options:

- Frame Finish done in powder coating or plastisol coating
- Bench Lengths: 6' or 8'
- Available with or without back
- Seat/Back/Table tops done in plastisol coating
- Available Table Shapes: Rectangle, Square, ADA
- Available Table Lengths: 6', 8', 44" Square
- All tables and benches are available in inground, surface, or portable mount

**Midwest Recreation Products** (866) 830-9196 funandrecreation.com

# PARK COLLECTION



PICNIC TABLE: 4', Portable/Surface Mount, Black Frame, Tan Top and Seats



BENCH: 6', Without Back, Surface Mount, Brown Portable Frames, Brown Seat

# **Park Waste Containers**

- Plastisol finish
- Optional 32 gallon liner
- Lid Option:
  - Arched Steel Bonnet Top
  - Square Plastic Dome with Door
  - Square Plastic Low Profile

# CLASSIC COLLECTION

# **Classic Benches & Tables**

he Classic Collection provides a simple, yet inviting perforated design with rounded edges in its full line of benches, tables and waste containers. The top, seats, backs and container are constructed of heavy duty perforated steel and covered with our super durable plastisol. This superior coating provides a low maintenance, rust/ corrosion resistant finish. The Classic Collection is ideal for almost any setting.

Bench and Table Available Options:

- Frame Finish done in powder coating or plastisol coating
- Bench Lengths: 6' or 8'
- Available with or without back
- Seat/Back/Table tops done in plastisol coating
- Available Table Shapes: Rectangle, Square, ADA
- Available Table Lengths: 6', 8', 44" Square
- All tables and benches are available in inground, surface, or portable mount



BENCH: 6', Inground Mount, Red Frame, Blue Seat WASTE CONTAINER: Pedestal Inground Mount, Blue Container and Lid



# **Classic Waste Containers**

he Classic Collection is also available with matching waste containers.

- Plastisol finish
- Optional 32 gallon liner
- Lid Option:
- Round Steel Low Profile
- Round Plastic Dome with Door
- Round Plastic Low Profile with Door
- Round Plastic Low Profile







# **Identity Benches**

///ur Identity Collection offers a wonderful way to personalize a bench or waste container. Perfect for branding a name/project, commemorating important people /events, or creating new friendships at the playground. The Identity Collection offers Laser Cut and Perforated Block lettering. Logos can also be included.

The Identity Collection Bench utilizes our Classic Collection Benches with the option to individualize with custom lettering.







# **IDENTITY COLLECTION**

## **Block Lettering**

- Heavy duty perforated steel construction coated with our extremely durable plastisol finish.
- All steel framework has the option of plastisol or powder finish.

Lettering Details:

- 6' Bench up to 11 characters of text, including spaces.
- 8' Bench up to 14 characters of text, including spaces.

## Laser Cut Lettering

- Heavy duty perforated steel construction coated with our extremely durable plastisol finish.
- All steel framework has the option of plastisol or powder finish.

Lettering Details:

- 6' Bench up to 7 characters of text, including spaces.
- 8' Bench up to 10 characters of text, including spaces.

## **Identity Bench Laser Cut Lettering**

- Heavy duty perforated steel construction coated with our extremely durable plastisol finish.
- All steel framework utilizes our super durable powder coated finish.

Lettering Details:

Logo options are also available.

# ST. CROIX COLLECTION





he St. Croix Collection provides an extremely attractive addition to any landscape. With its sturdy, yet comfortable design, the St. Croix Bench offers the perfect place to rest or read a book. Options include a backrest with a Lattice or Perforated design. Also available without a back. The matching waste container will compliment any setting.

**Bench Options:** 

- Bench Lengths: 6' or 8'
- Available with or without back
- All steel construction design.
- Super durable polyester powder finish ensures a • beautiful and corrosion resistant finish.
- Available with or without back in a variety of colors



Without Back, Surface Mount, Perforated Design, Hunter Green



WASTE CONTAINERS: Portable

Mount, Blue Container, Lattice

Design and Arched Steel

Bonnet Lid

WASTE CONTAINERS: Portable

Mount, Green Container, Perf.

Design and Square Plastic Low

Profile Lid

- corrosion resistant finish
- Available in a variety of plastic and steel tops.
- Optional 32 gallon capacity liner and pedestal mounts.
- Available in a variety of colors.



# **Legacy Benches**

he Legacy Collection offers a comfortable yet extremely durable option for any setting. This attractive design features a one piece, all steel bench and waste container finished with our beautiful yet corrosion and fade resistant powder coating. No assembly required with this single piece design!

Bench Options:

- Bench Lengths: 4' or 8'
- Available with or without back •
- All steel construction design.
- Super durable polyester powder finish ensures a beautiful and corrosion resistant finish.
- Available with or without back in a variety of colors







BENCH: 4', Surface Mount, Black

Blue Container and Lid

St. Croix Waste **Containers** 

he Legacy Collection Waste Container offers sophisticated style with an extremely durable finish. A great option for any setting.

Features:

- All steel construction.
- Super durable polyester powder coated finish ensures a beautiful and corrosion resistant finish.
- Available in a variety of plastic and steel tops.
- Optional 32 gallon capacity liner and pedestal mounts.



BENCH: 8', Without Back, Surface Mount, Yellow

## **ROCK HOLDS**



YELLOW







BLUE



# **FLOWER SEATS**



GREEN

# **PLAYMOTION HANDLES & LEGS**



# **ROTOMOLDED PLASTICS**



**SHADES** 









GREEN

BL	U	1		
	E			


# STEERING WHEELS



TAN/GREEN/ TAN



BLUE/WHITE/ BLUE





**Midwest Recreation Products** (866) 830-9196 funandrecreation.com

# **COLOR OPTIONS**







EARTHTONE



CARNIVAL



AMERICANA



TIMBER



ACORN



BERRY



XCCENT



MARINA



LAGOON



ROCKET



CIRCUS





SIENNA



GLACIER





HORIZON



SATELLITE









**OPTIONAL COLOR PALETTES** 

#### WARRANTY/TERMS & CONDITIONS

**QUOTATIONS:** Contact Xccent Play! for current pricing. All quotations are firm for 30 days. Xccent Play! reserves the right to adjust pricing and freight costs to reflect market fluctuations. Unless noted, prices do not include delivery and installation charges.

SHIPPING AND HANDLING: All Xccent Play! product are shipped FOB Factory. Title and risk of loss to all goods sold by Xccent Play! transfer at this shipping point. Weights shown are approximate and may vary. Freight and handling charges are additional and are not included in the price of the equipment (unless otherwise noted). Transit time is dependent upon your location. Most products are heavy and delivered on large pallets. Equipment (such as a forklift) will be required to unload the shipment.

SHIPMENT LOSS OR DAMAGE CLAIMS: Visible or concealed damage during the shipment of product is the freight carrier's responsibility. A signed Bill of Lading is Xccent Play!'s receipt from the freight carrier that the shipment was complete and arrived in good condition. Before signing, shipments must be inspected immediately and visible damage must be indicated on the freight carrier's delivery receipt. Loss or damage claims must be filed within 10 days of receipt of shipment. Failure to note any damage or discrepancies on the Bill of Lading may impair the customer's right to recover damages from the freight carrier.

**STORAGE OF EQUIPMENT:** It is the sole responsibility of the customer to provide for storage and protection of the equipment upon receipt. Xccent Play! does not offer a storage option. Fees may occur on any order that is not accepted on or after the estimated ship date.

**INSTALLATION AND ASSEMBLY:** Unless noted, all equipment is shipped unassembled. Installation charges are additional and are not included in the price of the equipment. Installation instructions are included with each shipment. Xccent Play! assumes no responsibility for the condition of the factory-applied finishes which are damaged or altered during installation or storage. If needed, touch-up painting shall be the responsibility of the installer. No corrections or alterations are to be made to our products without permission. Any back charges must be pre-approved before any product corrections are performed.

**PAYMENT TERMS:** Orders may require a deposit unless otherwise arranged. Customers shall pay all invoiced amounts within the number of days stated on the invoice. Xccent Play! may charge interest on all late payments at a rate of 1.5% per month. All product warranties will be void if associated invoice is not paid in full.

LIMITED WARRANTY: Xccent Play! warrants its products to the original customer to be free from structural failure due to defect in materials or workmanship during normal use and installation in accordance with our published specifications. This warranty will commence on the date of the Xccent Play! invoice and terminate at the end of the period stated below.

This Warranty is valid ONLY if the products are installed properly and in conformance of the specifications, installation guides, Xccent Play! design layout, and properly maintained in accordance with the maintenance schedule provided within the installation instructions.

Xccent Play! reserves the right to accept or reject any claim in whole or in part. Xccent Play! will not accept the return of any product without prior written approval.

WARRANTY EXCLUSIONS: This Warranty does not cover: cosmetic defects, such as scratches, dents, marring, or fading; damage due to incorrect installation, vandalism, misuse, accident, wear and tear from normal use, exposure to extreme weather; immersion in salt or chlorine water, unauthorized repair or modification, abnormal use, lack of maintenance, or other cause not within Xccent Play's control. This warranty does not cover damages due to "Acts of God", such as hail, flooding, lightning, tornadoes, sandstorms, earthquakes, windstorms.

For complete warranty information, please visit xccentplay.com or contact your local authorized Xccent Play! representative

The following terms and conditions govern any transaction with Xccent Play. Accompanying Xccent Play! quotations, acknowledgments and/or invoices and the following terms and conditions comprise the entire agreement between each party and supersede all written and oral communications. Xccent Play! fulfillment of an order does not constitute acceptance of any additional terms and conditions and does not serve to modify or amend these terms and conditions.

**LIMITED WARRANTY TIME PERIODS** on all Fusion, Triax, Classix, FusionEC, Go Play, Molecule, Let's Play, Freestanding Play, and Early Childhood playground equipment.

**100-YEAR LIMITED WARRANTY:** On all steel straight or arched posts, aluminum straight or arched posts, caps, clamps, and stainless steel fasteners and connectors against structural failure due to defects in materials or workmanship.

**15-YEAR LIMITED WARRANTY:** On all PVC coated main structural platforms, ramps, bridges, & stairs, steel components (rails, rungs, loops, barriers, etc.), rotationally molded plastic components, HDPE sheet plastic components, and plastic border panels against structural failure due to defects in materials or workmanship.

For Xccent Fitness warranty information, please visit xccentfitness.com.

**TAXES:** Unless noted, Xccent Play! will not include sales, use and excise taxes, and any other similar taxes, duties and charges. Customer shall be responsible for all such charges, costs and taxes except when an appropriate tax exempt certificate has been provided.

#### CANCELLATIONS AND RETURNS: Any

cancellation or return must have proper written acceptance and authorization in advance. All cancellations and returns are subject to a restocking charge plus freight and handling. Applicable delivery insurance will be the responsibility of the party returning the equipment. Custom products and used/ damaged parts are not eligible for return.

**SPECIFICATIONS:** Product specifications are available and correct at the time of publication. Product improvements are ongoing and we reserve the right to update or discontinue specifications without notice.

**UNAVOIDABLE DELAYS:** Xccent Play! shall not be liable or responsible for any failure or delay when caused by or results from circumstances beyond our reasonable control including, but not limited to, power outages, acts of God, natural disasters, labor disputes, carrier delays, or delay in obtaining supplies / materials.

**10-YEAR LIMITED WARRANTY:** On all clear sheet plastic, climbing hand holds, and rotationally molded tire & accessible swing seats against structural failure due to defects in materials or workmanship. On all fabric and steel shade systems against failure from significant deterioration – please visit xccentplay.com or contact your local authorized Xccent Play! representative for shade warranty details.

**7-YEAR LIMITED WARRANTY:** On all Site Amenities against structural failure due to defects in materials or workmanship.

**5-YEAR LIMITED WARRANTY:** On all climbing cables and climbing cable connections against premature wear due to natural deterioration or manufacturing defects.

**3-YEAR LIMITED WARRANTY:** On parts such as Sky Rider and bumpers, rocking equipment with mechanical torsion systems, bearings, swing seats and hangers, Tire Swing swivel & shroud, Play Motion® moving play components, springs, Teardrop handles, recycled PVC seats, and trash can tops & liners against structural failure due to defects in materials or workmanship.

2-YEAR LIMITED WARRANTY: On vinyl coated chain, moving components on play panels, bongo cap, Zoom Line cable & brake mechanism, Zoom Line Seat, and other materials not covered above against structural failure due to defects in materials or workmanship.

TABLE OF CONTENTS
WHAT'S NEW
CLASSIX
MOLECULE
TRIAX
FUSION
FUSION EC
GO PLAY
LET'S PLAY
FREESTANDING
TIRE SWING
ARCH SWING
millennium (basket) swing t-swing
SINGLE POST SWING
INFANT SEAT
ADA CHAIR BELT SEAT
GRAVITON
GALAXY SPINNER
F-4 SPINNER X-WAVE 2
ATOM CLIMBER
SIDEWINDER
X-BEAM
MONARCH CLIMBER ZOOM LINE
ROCK N' RIDER
13' PYRAMID NET
PLAYMOTION RIDERS AXIS SPINNER
STAND-N-SPIN
PETUNIA
CAR SPRING RIDER ROCKET SPRING RIDER
BUTTERFLY SPRING RIDER
CATERPILLAR SPRING RIDER
TURTLE SPRING RIDER
RABBIT SPRING RIDER SWEET PEA
PERIWINKLE
RIPPLE
SHAMROCKER SATELLITE PLAYHOUSE
MULBERRY BRIDGE
DIZZY DAISY TEETERING TULIP
ROCK-N-LAUGH CLIMBER
SILLY SLIDE
PLAY TIME PANEL
BOUNCING BRIDGE WORM HOLE CLIMBER
POD STEPPER
ART ARCH
PEEK-A-BOO PANEL
SAND & WATER ACTIVITY TABLE SAFETY SIGN
ADA ROTOMOLDED RAMP
BORDER TIMBERS

COMPONENTS DECK CONFIGURATION ADA TRANSFER STATION ADA DECK TO DECK STA INCLINE & STRAIGHT BR PLAYMOTION OVERPASS **CURVED BRIDGE** ARCH BRIDGE ADA ACCESS RAMP **ROPE BRIDGE** WIDE SLIDE DOUBLE DIP WAVY SLIDE SECTIONAL SLIDE SECTIONAL SLIDE CONF **RIGHT CURVE SLIDE** X-SLIDE SPIRAL SLIDE SINGLE STRAIGHT SLIDE SINGLE WAVY SLIDE DOUBLE STRAIGHT SLIDE TRIPLE BED SLIDE TRIPLE RACER SLIDE BUBBLE TUNNEL 60" SNAKE TUNNEL 48" STRAIGHT TUNNEL SPLINE CLIMBER ARCH RUNG CLIMBER SNAKE CLIMBER ROPF RAMP STEPPING STONE CLIMBE RAINBOW CLIMBER SPIRAL LEAF CLIMBER FIREMAN'S POLE ARCH UP CLIMBER BEDROCK CLIMBER WEB CLIMBER SUPER LOOP CLIMBER ROCK RAMP DISC CLIMBER VERTICAL LADDER CLIMBE DOUBLE-UP CLIMBER HALF LOOP CLIMBER INCLINED UNDER RUNG CARGO NET **BOW-TIE CLIMBER** MOUNTAIN CLIMBER LOG STEPPER CLEAR ROCK WALL SOLID ROCK WALL APEX CLIMBER I ADDER WALL PETAL POST CLIMBER ARCH NFT QUANTUM CLIMBER VERTICAL HDPE CLIMBIN VINE CLIMBER BANISTER RAIL SLIDE TACHYON CLIMBER WAVEFORM CLIMBER ROCK SLIDE CLIMBER GROUND TO DECK STAI

5-12

13-24

25-32

33-40

41-48

49-56

57-70

71-74

75-92

77

77

78

78

78

78

78

79

79

79

80

80

81

81

82

82

83

83

83

84

84

85

85

85

85

85

85

85

86

86

87

87

87

88

88

88

89

89

89

90

90

90

91

91

91

92

92



			110
	93-132	SHIP'S LADDER	113
1S	93	CLEAR ECLIPSE	114
	94	ROCKET ROPE	114
AIRS	94	luna ladder	114
RIDGE	95	SOLID ECLIPSE	114
<b>BRIDGE</b>	95	SOLAR NET	114
	95	COMET CLIMBER	114
	96	VINE CLIMBER	114
	96	90 DEG TEARDROP OR	
	96	TRAPEZE BARS	115
	97	WAVE BARS	115
E	97	BRIDGE UNDER RUNGS	115
	97	HANG N' TWIRL	116
		CHIN-UP BARS	116
IGUIVAIIC	98	TEARDROP OR TRAPEZE	110
	98		116
		OVERHEAD LADDER HORIZONTAL LADDER BARS	117
	98		117
	98	RING BARS	
_	98	SNAKE BARS	117
E	99	DUELING SPINNERS	118
	99	SPINNING POGO PODS	118
	99	SPINNING ROCK POLES	118
	100	CYCLONE SPINNER	119
	100	G-FORCE SPINNER	119
	100	CYCLONE SPINNER G-FORCE SPINNER VORTEX SPINNER SKY RIDER	120
	101	SKY RIDER	120
	101	FREESTANDING DISC CLIMB	ERS 121
	101	WIGGLE WALK	121
	102	SPRING PODS	122
BER	102	WIGGLE WALK SPRING PODS STEPPING STONES REACTOR WHEEL	122
	102	REACTOR WHEEL	122
	103	TAD-POLE TALK TUBES (SET (	OF 2) 123
	103	UNDER DECK BENCH	123
	103	BOUNCE BOARD RIDER	123
	104	BONGO DRUM POST MOU	NT 124
	104	STRATASCOPE POST MOUN	
	104	UNDER DECK TEARDROP HA	ANDLES 124
	105	STEERING WHEEL POST MO	UNT 124
	105	TRI- ROOF	125
	105	X-ROOF	125
BER	106	TRIAX STEEL ROOFTOP	125
	106	TRIAX STEEL ROOFTOP SHINGLE ROOFTOP RIBBED ROOFTOP HEX ROOFTOP	126
	106	RIBBED ROOFTOP	126
-	107	HEX ROOFTOP	126
	107	CONTOUR ROOFTOP	126
	107	POST TOPPERS	126
	108	POST TOPPERS FABRIC SHADE ACTIVITIES & PANELS	127-128
	108	ACTIVITIES & PANELS	129-130
	108		130
	109	CUSTOM PANELS	131-132
	109		
	109	FITNESS	133-140
	110	SITE FURNISHINGS	141-148
	110	FIRST AVENUE COLLECTION	
	110	PARK COLLECTION	144
IG WALL	111	CLASSIC COLLECTION	145
O WALL	111	IDENTITY COLLECTION	145
	111	ST. CROIX COLLECTION	148
		LEGACY COLLECTION	147
	112	LIGACI COLLECTION	140
	112	COLOR OPTIONS	149-152
	112	COLOR OF HOINS	147-132
IDC	113	WARRANTY	153-15 4
IRS	113		



WARRANTY

154





